# seL4 Reference Manual Version 9.0.0

Trustworthy Systems Team, Data61

https://sel4.systems/contact/

11 April 2018

© 2018 General Dynamics C4 Systems.

All rights reserved.

#### Acknowledgements

The primary authors of this document are Matthew Grosvenor and Adam Walker, with contributions from Adrian Danis, Andrew Boyton, David Greenaway, Etienne Le Sueur, Gernot Heiser, Gerwin Klein, Godfrey van der Linden, Kevin Elphinstone, Matthew Fernandez, Matthias Daum, Michael von Tessin, Peter Chubb, Simon Winwood, Thomas Sewell, Timothy Bourke and Toby Murray. All authors and contributors can be contacted at firstname.lastname@data61.csiro.au.

# Contents

| 1 | Intr | oducti  | on                                    | 1  |
|---|------|---------|---------------------------------------|----|
| 2 | Ker  | nel Se  | rvices and Objects                    | 2  |
|   | 2.1  | Capab   | ility-based Access Control            | 2  |
|   | 2.2  | Systen  | n Calls                               | 3  |
|   | 2.3  | Kernel  | l Objects                             | 5  |
|   | 2.4  | Kernel  | Memory Allocation                     | 6  |
|   |      | 2.4.1   | Reusing Memory                        | 7  |
|   |      | 2.4.2   | Summary of Object Sizes               | 8  |
| 3 | Cap  | ability | Spaces                                | 9  |
|   | 3.1  | Capab   | ility and CSpace Management           | 10 |
|   |      | 3.1.1   | CSpace Creation                       | 10 |
|   |      | 3.1.2   | CNode Methods                         | 10 |
|   |      | 3.1.3   | Capabilities to Newly-Retyped Objects | 11 |
|   |      | 3.1.4   | Capability Rights                     | 11 |
|   |      | 3.1.5   | Capability Derivation Tree            | 11 |
|   | 3.2  | Deletic | on and Revocation                     | 13 |
|   | 3.3  | CSpac   | e Addressing                          | 14 |
|   |      | 3.3.1   | Capability Address Lookup             | 14 |
|   |      | 3.3.2   | Addressing Capabilities               | 15 |
|   | 3.4  | Looku   | p Failure Description                 | 17 |
|   |      | 3.4.1   | Invalid Root                          | 17 |
|   |      | 3.4.2   | Missing Capability                    | 17 |
|   |      | 3.4.3   | Depth Mismatch                        | 17 |
|   |      | 3.4.4   | Guard Mismatch                        | 18 |

| 4 | Mes | ssage I  | Passing (IPC)                                       | 19 |
|---|-----|----------|---|----|
|   | 4.1 | Messa    | ge Registers  | 19 |
|   | 4.2 | Endpo    | oints   | 20 |
|   |     | 4.2.1    | Endpoint Badges                                     | 20 |
|   |     | 4.2.2    | Capability Transfer                                 | 21 |
|   |     | 4.2.3    | Errors  | 21 |
| 5 | Not | ificatio | ons   | 23 |
|   | 5.1 | Notific  | cation Objects                                      | 23 |
|   | 5.2 | Signal   | ling, Polling and Waiting                           | 23 |
|   | 5.3 | Bindir   | ng Notifications                                    | 24 |
| 6 | Thr | eads a   | and Execution                                       | 25 |
|   | 6.1 | Threa    | ${ m ds}$   | 25 |
|   |     | 6.1.1    | Thread Creation                                     | 25 |
|   |     | 6.1.2    | Thread Deactivation                                 | 25 |
|   |     | 6.1.3    | Scheduling  | 26 |
|   |     | 6.1.4    | Exceptions  | 26 |
|   |     | 6.1.5    | Message Layout of the Read-/Write-Registers Methods | 26 |
|   | 6.2 | Faults   |   | 26 |
|   |     | 6.2.1    | Capability Faults                                   | 27 |
|   |     | 6.2.2    | Unknown Syscall                                     | 27 |
|   |     | 6.2.3    | User Exception                                      | 28 |
|   |     | 6.2.4    | Debug Exception: Breakpoints and Watchpoints        | 28 |
|   |     | 6.2.5    | Debug Exception: Single-stepping                    | 29 |
|   |     | 6.2.6    | VM Fault  | 30 |
|   | 6.3 | Doma     | ins   | 30 |
|   | 6.4 | Virtua   | alisation   | 31 |
|   |     | 6.4.1    | ARM   | 31 |
|   |     | 6.4.2    | x86   | 31 |
| 7 | Ado | dress S  | spaces and Virtual Memory                           | 33 |
|   | 7.1 | Overv    | iew   | 33 |
|   |     |          | 7.1.0.0.1 IA-32                                     | 33 |
|   |     |          | 7 1 0 0 2 ARM                                       | 33 |

|    | 7.2        | Objects                      | 34 |
|----|------------|------------------------------|----|
|    |            | 7.2.0.0.1 Page Directory     | 34 |
|    |            | 7.2.0.0.2 Page Table         | 34 |
|    |            | 7.2.0.0.3 Page               | 35 |
|    |            | 7.2.0.0.4 ASID Control       | 35 |
|    |            | 7.2.0.0.5 ASID Pool          | 35 |
|    | 7.3        | Mapping Attributes           | 36 |
|    | 7.4        | Sharing Memory               | 36 |
|    | 7.5        | Page Faults                  | 36 |
| 8  | Har        | dware I/O                    | 37 |
|    | 8.1        | Interrupt Delivery           | 37 |
|    | 8.2        | x86-Specific I/O $\dots$     | 37 |
|    |            | 8.2.1 Interrupts             | 37 |
|    |            | 8.2.2 I/O Ports              | 38 |
|    |            | 8.2.3 I/O Space              | 38 |
| 9  | Syst       | tem Bootstrapping            | 40 |
|    | 9.1        | Initial Thread's Environment | 40 |
|    | 9.2        | BootInfo Frame               | 41 |
|    | 9.3        | Boot Command-line Arguments  | 43 |
| 10 | $ m seL_4$ | 4 API Reference              | 44 |
|    | 10.1       | Error Codes                  | 44 |
|    |            | 10.1.1 Invalid Argument      | 44 |
|    |            | 10.1.2 Invalid Capability    | 44 |
|    |            | 10.1.3 Illegal Operation     | 44 |
|    |            | 10.1.4 Range Error           | 45 |
|    |            | 10.1.5 Alignment Error       | 45 |
|    |            | 10.1.6 Failed Lookup         | 45 |
|    |            | 10.1.7 Delete First          | 45 |
|    |            | 10.1.8 Revoke First          | 45 |
|    |            | 10.1.9 Not Enough Memory     | 46 |
|    | 10.2       | System Calls                 | 46 |
|    |            | 10.2.1 General System Calls  | 46 |

|             | 10.2.1.1 Send                     | . 46 |
|-------------|-----------------------------------|------|
|             | 10.2.1.2 Recv                     | . 46 |
|             | 10.2.1.3 Call                     | . 47 |
|             | 10.2.1.4 Reply                    | . 47 |
|             | 10.2.1.5 Polling Send             | . 47 |
|             | 10.2.1.6 Reply Recv               | . 48 |
|             | 10.2.1.7 NBRecv                   | . 48 |
|             | 10.2.1.8 Yield                    | . 49 |
|             | 10.2.1.9 Signal                   | . 49 |
|             | 10.2.1.10 Wait                    | . 50 |
|             | 10.2.1.11 Poll                    | . 50 |
| 10.2.2      | Debugging System Calls            | . 51 |
|             | 10.2.2.1 Put Char                 | . 51 |
|             | 10.2.2.2 Dump scheduler           | . 51 |
|             | 10.2.2.3 Halt                     | . 52 |
|             | 10.2.2.4 Snapshot                 | . 52 |
|             | 10.2.2.5 Cap Identify             | . 52 |
|             | 10.2.2.6 Name Thread              |      |
|             | 10.2.2.7 Run                      | . 53 |
| 10.2.3      | Benchmarking System Calls         | . 54 |
|             | 10.2.3.1 Reset Log                | . 54 |
|             | 10.2.3.2 Finalize Log             | . 55 |
|             | 10.2.3.3 Set Log Buffer           | . 55 |
|             | 10.2.3.4 Null Syscall             | . 56 |
|             | 10.2.3.5 Flush Caches             | . 56 |
|             | 10.2.3.6 Get Thread Utilisation   | . 56 |
|             | 10.2.3.7 Reset Thread Utilisation | . 57 |
| 10.2.4      | X86 System Calls                  | . 58 |
|             | 10.2.4.1 VMEnter                  | . 58 |
| 10.3 Archit | ecture-Independent Object Methods | . 60 |
| 10.3.1      | CNode - Cancel Badged Sends       | . 60 |
|             | CNode - Copy                      |      |
| 10.3.3      | CNode - Delete                    | . 62 |

| 10.3.4 CNode - Mint                                     | 63 |
|---|----|
| 10.3.5 CNode - Move                                     | 64 |
| 10.3.6 CNode - Mutate                                   | 65 |
| 10.3.7 CNode - Revoke                                   | 66 |
| 10.3.8 CNode - Rotate                                   | 67 |
| 10.3.9 CNode - Save Caller                              | 68 |
| 10.3.10 Domain Set - Set                                | 68 |
| $10.3.11\mathrm{IRQ}$ Control - Get $\hdots$            | 69 |
| $10.3.12\mathrm{IRQ}$ Handler - Acknowledge             | 69 |
| $10.3.13\mathrm{IRQ}$ Handler - Clear                   | 70 |
| $10.3.14\mathrm{IRQ}$ Handler - Set Notification        | 70 |
| $10.3.15\mathrm{TCB}$ - Bind Notification               | 71 |
| $10.3.16\mathrm{TCB}$ - Configure Single Stepping       | 72 |
| 10.3.17 TCB - Configure                                 | 73 |
| 10.3.18 TCB - Copy Registers                            | 74 |
| $10.3.19\mathrm{TCB}$ - Get Breakpoint                  | 75 |
| $10.3.20\mathrm{TCB}$ - Read Registers                  | 76 |
| 10.3.21 TCB - Resume                                    | 76 |
| $10.3.22\mathrm{TCB}$ - Set Breakpoint                  | 77 |
| $10.3.23\mathrm{TCB}$ - Set CPU Affinity                | 78 |
| $10.3.24\mathrm{TCB}$ - Set IPC Buffer                  | 78 |
| $10.3.25\mathrm{TCB}$ - Set Maximum Controlled Priority | 79 |
| 10.3.26 TCB - Set Priority                              | 79 |
| 10.3.27 TCB - Set Sched Params                          | 80 |
| 10.3.28 TCB - Set Space                                 | 80 |
| 10.3.29 TCB - Suspend                                   | 81 |
| $10.3.30\mathrm{TCB}$ - Unbind Notification             | 81 |
| $10.3.31\mathrm{TCB}$ - Unset Breakpoint                | 82 |
| 10.3.32 TCB - Write Registers                           | 82 |
| 10.3.33 Untyped - Retype                                | 83 |
| 10.4 x86-Specific Object Methods                        | 84 |
| 10.4.1 General x86 Object Methods                       | 84 |
| 10.4.1.1 ASID Control - Make Pool                       |    |

| 10.4.1.2 ASID Pool - Assign   | 85        |
|---|-----------|
| 10.4.1.3 Extended Page Table Page Directory - Map                                       | 85        |
| 10.4.1.4 Extended Page Table Page Directory - Unmap                                     | 86        |
| 10.4.1.5  Extended Page Table Page Directory Page Table - Map                           | 86        |
| 10.4.1.6  Extended Page Table Page Directory Page Table - Unmap                         | 87        |
| 10.4.1.7 Extended Page Table Page Table - Map   | 87        |
| 10.4.1.8 Extended Page Table Page Table - Unmap $\ \ldots \ \ldots \ \ldots$            | 88        |
| 10.4.1.9 I/O Page Table - Map   | 88        |
| $10.4.1.10\;\mathrm{I/O}$ Page Table - Unmap $\ \ldots\ \ldots\ \ldots\ \ldots\ \ldots$ | 89        |
| 10.4.1.11 I/O Port - In16   | 89        |
| 10.4.1.12 I/O Port - In32   | 89        |
| 10.4.1.13 I/O Port - In8  | 90        |
| 10.4.1.14 I/O Port - Out16  | 90        |
| 10.4.1.15 I/O Port - Out32  | 91        |
| 10.4.1.16 I/O Port - Out8   | 91        |
| 10.4.1.17 IRQ Control - Get I/O APIC  | 92        |
| 10.4.1.18 IRQ Control - Get MSI $\dots$   | 93        |
| 10.4.1.19 Page - Get Address  | 93        |
| 10.4.1.20 Page - Map EPT  | 94        |
| 10.4.1.21 Page - Map I/O  | 94        |
| 10.4.1.22 Page - Map  | 95        |
| 10.4.1.23 Page - Remap  | 95        |
| 10.4.1.24 Page - Unmap  | 96        |
| 10.4.1.25 Page Directory - Get Status Bits  | 96        |
| 10.4.1.26 Page Directory - Map  | 97        |
| 10.4.1.27 Page Directory - Unmap $\dots$  | 97        |
| 10.4.1.28 Page Table - Map  | 98        |
| 10.4.1.29 Page Table - Unmap  | 98        |
| 10.4.1.30 TCB - Set EPT Root  | 99        |
| 10.4.1.31 VCPU - Disable IO Port  | 99        |
| 10.4.1.32 VCPU - Enable IO Port   | 00        |
| 10.4.1.33 VCPU - Read VMCS  | 00        |
| 10.4.1.34 VCPH - Set TCB  | <u></u> 1 |

|          | 10.4.1.35 VCPU - Write Registers  |
|----------|---|
|          | $10.4.1.36~\mathrm{VCPU}$ - Write VMCS  |
| 10.4     | .2 IA32-Specific Object Methods   |
| 10.4     | .3 x86_64-Specific Object Methods   |
|          | 10.4.3.1 PDPT - Map   |
|          | 10.4.3.2 PDPT - Unmap   |
| 10.5 ARI | M-Specific Object Methods   |
| 10.5     | .1 General ARM Object Methods   |
|          | 10.5.1.1 ASID Control - Make Pool   |
|          | 10.5.1.2 ASID Pool - Asid Pool Assign 106   |
|          | 10.5.1.3 I/O Page Table - Map   |
|          | 10.5.1.4 I/O Page Table - Unmap   |
|          | 10.5.1.5 Page - Clean Data  |
|          | 10.5.1.6 Page - Clean and Invalidate Data $\dots \dots \dots$ |
|          | 10.5.1.7 Page - Get Address   |
|          | 10.5.1.8 Page - Invalidate Data   |
|          | 10.5.1.9 Page - Map I/O   |
|          | 10.5.1.10 Page - Map  |
|          | 10.5.1.11 Page - Remap  |
|          | 10.5.1.12 Page - Unify Instruction  |
|          | 10.5.1.13 Page - Unmap  |
|          | 10.5.1.14 Page Table - Map  |
|          | 10.5.1.15 Page Table - Unmap  |
|          | 10.5.1.16 VCPU - Inject IRQ   |
|          | 10.5.1.17 VCPU - Read Registers   |
|          | 10.5.1.18 VCPU - Set TCB  |
|          | 10.5.1.19 VCPU - Write Registers  |
| 10.5     | .2 Aarch32-Specific Object Methods  |
|          | 10.5.2.1 Page Directory - Clean Data  |
|          | 10.5.2.2 Page Directory - Clean and Invalidate Data 115   |
|          | 10.5.2.3 Page Directory - Invalidate Data   |
|          | 10.5.2.4 Page Directory - Unify Instruction   |
| 10.5     | .3 Aarch64-Specific Object Methods  |

| 10.5.3.1 | Page Directory - Map                                  |
|----------|---|
| 10.5.3.2 | Page Directory - Unmap                                |
| 10.5.3.3 | Page Global Directory - Clean Data                    |
| 10.5.3.4 | Page Global Directory - Clean and Invalidate Data 118 |
| 10.5.3.5 | Page Global Directory - Invalidate Data               |
| 10.5.3.6 | Page Global Directory - Unify Instruction             |
| 10.5.3.7 | Page Upper Directory - Map                            |
| 10 5 3 8 | Page Upper Directory - Uppage 120                     |

# List of Tables

| 3.1 | seL4 access rights   | 11 |
|-----|--|----|
| 3.2 | Capability derivation  | 12 |
| 4.1 | Fields of the seL4_IPCBuffer structure. Note that badges and caps use the same area of memory in the structure             | 20 |
| 6.1 | Contents of an IPC message.  | 27 |
| 6.2 | Debug fault message layout. The register API-ID is not returned in the fault message from the kernel on single-step faults | 29 |
| 6.3 | Single-step fault message layout   | 30 |
| 6.4 | VM Fault outcome on all architectures  | 30 |
| 7.1 | Virtual memory attributes for ARM page table entries   | 36 |
| 7.2 | Virtual memory attributes for x86 page table entries   | 36 |
| 9.1 | Initial thread's CNode content   | 40 |
| 9.2 | BootInfo struct  | 41 |
| 9.3 | BootInfoHeader struct  | 42 |
| 9.4 | $seL4\_UntypedDesc\ struct \qquad . \qquad $       | 43 |
| 9.5 | IA-32 boot command-line arguments.   | 43 |

# List of Figures

| 3.1 | Example capability derivation tree                                       | 12 |
|-----|--|----|
| 3.2 | An example CSpace demonstrating object references at all levels, various |    |
|     | guard and radix sizes and internal CNode references                      | 15 |
| 3.3 | An arbitrary CSpace layout   | 16 |

## Chapter 1

## Introduction

The seL4 microkernel is an operating-system kernel designed to be a secure, safe, and reliable foundation for systems in a wide variety of application domains. As a microkernel, it provides a small number of services to applications, such as abstractions to create and manage virtual address spaces, threads, and inter-process communication (IPC). The small number of services provided by seL4 directly translates to a small implementation of approximately 8700 lines of C code. This has allowed the ARMv6 version of the kernel to be formally proven in the Isabelle/HOL theorem prover to adhere to its formal specification [Boy09, CKS08, DEK+06, EKE08, KEH+09, TKN07, WKS+09], which in turn enabled proofs of the kernel's enforcement of integrity [SWG+11] and confidentiality [MMB+13]. The kernel's small size was also instrumental in performing a complete and sound analysis of worst-case execution time [BSC+11, BSH12].

This manual describes the seL4 kernel's API from a user's point of view. The document starts by giving a brief overview of the seL4 microkernel design, followed by a reference of the high-level API exposed by the seL4 kernel to userspace.

While we have tried to ensure that this manual accurately reflects the behaviour of the seL4 kernel, this document is by no means a formal specification of the kernel. When the precise behaviour of the kernel under a particular circumstance needs to be known, users should refer to the seL4 abstract specification, which gives a formal description of the seL4 kernel.

## Chapter 2

## Kernel Services and Objects

A limited number of service primitives are provided by the microkernel; more complex services may be implemented as applications on top of these primitives. In this way, the functionality of the system can be extended without increasing the code and complexity in privileged mode, while still supporting a potentially wide number of services for varied application domains.

The basic services seL4 provides are as follows:

**Threads** are an abstraction of CPU execution that supports running software;

Address spaces are virtual memory spaces that each contain an application. Applications are limited to accessing memory in their address space;

**Inter-process communication** (IPC) via *endpoints* allows threads to communicate using message passing;

**Notifications** provide a non-blocking signalling mechanism similar to binary semaphores;

**Device primitives** allow device drivers to be implemented as unprivileged applications. The kernel exports hardware device interrupts via IPC messages; and

Capability spaces store capabilities (i.e., access rights) to kernel services along with their book-keeping information.

This chapter gives an overview of these services, describes how kernel objects are accessed by userspace applications, and describes how new objects can be created.

### 2.1 Capability-based Access Control

The seL4 microkernel provides a capability-based access-control model. Access control governs all kernel services; in order to perform an operation, an application must *invoke* a capability in its possession that has sufficient access rights for the requested service. With this, the system can be configured to isolate software components from each other, and also to enable authorised, controlled communication between components

by selectively granting specific communication capabilities. This enables softwarecomponent isolation with a high degree of assurance, as only those operations explicitly authorised by capability possession are permitted.

A capability is an unforgeable token that references a specific kernel object (such as a thread control block) and carries access rights that control what methods may be invoked. Conceptually, a capability resides in an application's *capability space*; an address in this space refers to a *slot* which may or may not contain a capability. An application may refer to a capability—to request a kernel service, for example—using the address of the slot holding that capability. This means, the seL4 capability model is an instance of a *segregated* (or *partitioned*) capability system, where capabilities are managed by the kernel.

Capability spaces are implemented as a directed graph of kernel-managed *capability* nodes (CNodes). A CNode is a table of slots, where each slot may contain further CNode capabilities. An address of a capability in a capability space is the concatenation of the indices of slots within CNodes forming the path to the destination slot; we discuss CNode objects in detail in Chapter 3.

Capabilities can be copied and moved within capability spaces, and also sent via IPC. This allows creation of applications with specific access rights, the delegation of authority to another application, and passing to an application authority to a newly created (or selected) kernel service. Furthermore, capabilities can be *minted* to create a derived capability with a subset of the rights of the original capability (never with more rights). A newly minted capability can be used for partial delegation of authority.

Capabilities can also be revoked to withdraw authority. Revocation recursively removes any capabilities that have been derived from the original capability being revoked. The propagation of capabilities through the system is controlled by a *take-grant*-based model [EKE08, Boy09].

### 2.2 System Calls

The seL4 kernel provides a message-passing service for communication between threads. This mechanism is also used for communication with kernel-provided services. There is a standard message format, each message containing a number of data words and possibly some capabilities. The structure and encoding of these messages are described in detail in Chapter 4.

Threads send messages by invoking capabilities within their capability space. When an endpoint capability is invoked in this way, the message will be transferred through the kernel to another thread. When capabilities to kernel objects are invoked, the message will be interpreted as a method invocation in a manner specific to the type of kernel object. For example, invoking a thread control block (TCB) capability with a correctly formatted message will suspend the target thread.

Logically, the kernel provides three system calls, *Send*, *Receive* and *Yield*. However, there are also combinations and variants of the basic *Send* and *Receive* calls, e.g. the *Call* operation, which consists of a send followed by a *Receive* from the same object. Methods on kernel objects other than endpoints and notifications are all mapped to

Send or Call, depending on whether or not the method returns a result. The Yield system call is not associated with any kernel object and is the only operation that does not invoke a capability.

The complete set of system calls is:

- seL4\_Send() delivers a message through the named capability and the application to continue. If the invoked capability is an endpoint, and no receiver is ready to receive the message immediately, the sending thread will block until the message can be delivered. No error code or response will be returned by the receiving object.
- seL4\_NBSend() performs a polling send on an endpoint. It is similar to seL4\_Send(), except that it is guaranteed not to block. If the message cannot be delivered immediately, i.e. there is no receiver waiting on the destination Endpoint, the message is silently dropped. Like seL4\_Send(), no error code or response will be returned.
- seL4\_Call() combines seL4\_Send() and seL4\_Recv(). The call blocks the sending thread until its message is delivered and a reply message is received. When the sent message is delivered to another thread (via an Endpoint), the kernel adds an additional 'reply' capability to the message that is delivered to the receiver, giving the latter the right to reply to the original sender. The reply capability is deposited in a dedicated slot in the receiver's TCB, and is a single-use right, meaning that the kernel invalidates it as soon as it has been invoked.

The seL4\_Call() operation exists not only for efficiency reasons (combining two operations into a single system call). It differs from seL4\_Send() immediately followed by seL4\_Recv() in two ways:

- 1. the single-use reply capability is created to establish a reply channel with minimal trust;
- 2. the transition from send to recv phase is atomic, meaning it cannot be preempted, and the receiver can reply without any risk of blocking.

When invoking capabilities to kernel services, using seL4\_Call() allows the kernel to return an error code or other response through the reply message.

- seL4\_Recv() is used by a thread to receive messages through endpoints or notifications. If no sender or notification is pending, the caller will block until a message or notification can be delivered. This system call works only on Endpoint or Notification capabilities, raising a fault (see section 6.2) when attempted with other capability types.
- seL4\_Reply() is used to respond to a seL4\_Call(), using the reply capability generated by the seL4\_Call() system call and stored in the replying thread's TCB.
  It delivers the message to the thread that invoked the seL4\_Call(), waking it in
  the process.

There is space for only one reply capability in each thread's TCB, so the seL4\_-Reply() syscall can be used to reply to the most recent caller only. The seL4\_-CNode\_SaveCaller() method that will be described later can be used to save

- the reply capability into regular capability space, where it can be used with seL4\_Send().
- seL4\_ReplyRecv() combines seL4\_Reply() and seL4\_Recv(). It exists mostly for efficiency reasons: the common case of replying to a request and waiting for the next can be performed in a single kernel system call instead of two. The transition from the reply to the receive phase is also atomic.
- seL4\_NBRecv() is used by a thread to check for signals pending on a notification object or messages pending on an endpoint without blocking. This system call works only on endpoints and notification object capabilities, raising a fault (see section 6.2) when attempted with other capability types.
- sel4\_Yield() is the only system call that does not require a capability to be used. It forfeits the remainder of the calling thread's timeslice and causes invocation of the kernel's scheduler. If there are no other runnable threads with the same priority as the caller, the calling thread will immediately be scheduled with a fresh timeslice.

#### 2.3 Kernel Objects

In this section we give a brief overview of the kernel-implemented object types whose instances (also simply called *objects*) can be invoked by applications. The interface to these objects forms the interface to the kernel itself. The creation and use of kernel services is achieved by the creation, manipulation, and combination of these kernel objects:

- **CNodes** (see Chapter 3) store capabilities, giving threads permission to invoke methods on particular objects. Each CNode has a fixed number of slots, always a power of two, determined when the CNode is created. Slots can be empty or contain a capability.
- Thread Control Blocks (TCBs; see Chapter 6) represent a thread of execution in seL4. Threads are the unit of execution that is scheduled, blocked, unblocked, etc., depending on the application's interaction with other threads.
- **Endpoints** (see Chapter 4) facilitate message-passing communication between threads. IPC is synchronous: A thread trying to send or receive on an endpoint blocks until the message can be delivered. This means that message delivery only happens if a sender and a receiver rendezvous at the endpoint, and the kernel can deliver the message with a single copy (or without copying for short messages using only registers).

A capability to an endpoint can be restricted to be send-only or receive-only. Additionally, Endpoint capabilities can have the grant right, which allows sending capabilities as part of the message.

**Notification Objects** (see Chapter 5) provide a simple signalling mechanism. A Notification is a word-size array of flags, each of which behaves like a binary semaphore. Operations are *signalling* a subset of flags in a single operation, polling to check

any flags, and blocking until any are signalled. Notification capabilities can be signal-only or wait-only.

Virtual Address Space Objects (see Chapter 7) are used to construct a virtual address space (or VSpace) for one or more threads. These objects largely directly correspond to those of the hardware, and as such are architecture-dependent. The kernel also includes ASID Pool and ASID Control objects for tracking the status of address spaces.

Interrupt Objects (see Chapter 8) give applications the ability to receive and acknowledge interrupts from hardware devices. Initially, there is a capability to IRQControl, which allows for the creation of IRQHandler capabilities. An IRQHandler capability permits the management of a specific interrupt source associated with a specific device. It is delegated to a device driver to access an interrupt source. The IRQHandler object allows threads to wait for and acknowledge individual interrupts.

Untyped Memory (see Section 2.4) is the foundation of memory allocation in the seL4 kernel. Untyped memory capabilities have a single method which allows the creation of new kernel objects. If the method succeeds, the calling thread gains access to capabilities to the newly-created objects. Additionally, untyped memory objects can be divided into a group of smaller untyped memory objects allowing delegation of part (or all) of the system's memory. We discuss memory management in general in the following sections.

### 2.4 Kernel Memory Allocation

The seL4 microkernel does not dynamically allocate memory for kernel objects. Instead, objects must be explicitly created from application-controlled memory regions via Untyped Memory capabilities. Applications must have explicit authority to memory (through these Untyped Memory capabilities) in order to create new objects, and all objects consume a fixed amount of memory once created. These mechanisms can be used to precisely control the specific amount of physical memory available to applications, including being able to enforce isolation of physical memory access between applications or a device. There are no arbitrary resource limits in the kernel apart from those dictated by the hardware<sup>1</sup>, and so many denial-of-service attacks via resource exhaustion are avoided.

At boot time, seL4 pre-allocates the memory required for the kernel itself, including the code, data, and stack sections (seL4 is a single kernel-stack operating system). It then creates an initial user thread (with an appropriate address and capability space). The kernel then hands all remaining memory to the initial thread in the form of capabilities to Untyped Memory, and some additional capabilities to kernel objects that were required to bootstrap the initial thread. These Untyped Memory regions can then be split into smaller regions or other kernel objects using the seL4\_Untyped\_Retype() method; the created objects are termed *children* of the original untyped memory object.

<sup>&</sup>lt;sup>1</sup>The treatment of virtual ASIDs imposes a fixed number of address spaces. This limitation is to be removed in future versions of seL4.

The user-level application that creates an object using seL4\_Untyped\_Retype() receives full authority over the resulting object. It can then delegate all or part of the authority it possesses over this object to one or more of its clients.

Untyped memory objects represent two different types of memory: general purpose memory, or device memory. General purpose memory can be untyped into any other object type and used for any operation on untyped memory provided by the kernel. Device memory covers memory regions reserved for devices as determined by the hardware platform, and usage of these objects is restricted by the kernel in the following ways:

- Device untyped objects can only be retyped into frames or other untyped objects; developers cannot, for example, create an endpoint from device memory.
- Frame objects retyped from device untyped objects cannot be set as thread IPC buffers, or used in the creation of an ASID pool

The type attribute (whether it represents general purpose or device memory) of a child untyped object is inherited from its parent untyped object. That is, any child of a device untyped will also be a device untyped. Developers cannot change the type attribute of an untyped.

#### 2.4.1 Reusing Memory

The model described thus far is sufficient for applications to allocate kernel objects, distribute authority among client applications, and obtain various kernel services provided by these objects. This alone is sufficient for a simple static system configuration.

The seL4 kernel also allows Untyped Memory regions to be reused. Reusing a region of memory is allowed only when there are no dangling references (i.e., capabilities) left to the objects inside that memory. The kernel tracks capability derivations, i.e., the children generated by the methods seL4\_Untyped\_Retype(), seL4\_CNode\_Mint(), seL4\_CNode\_Copy(), and seL4\_CNode\_Mutate().

The tree structure so generated is termed the *capability derivation tree* (CDT).<sup>2</sup> For example, when a user creates new kernel objects by retyping untyped memory, the newly created capabilities would be inserted into the CDT as children of the untyped memory capability.

For each Untyped Memory region, the kernel keeps a watermark recording how much of the region has previously been allocated. Whenever a user requests the kernel to create new objects in an untyped memory region, the kernel will carry out one of two actions: if there are already existing objects allocated in the region, the kernel will allocate the new objects at the current watermark level, and increase the watermark. If all objects previously allocated in the region have been deleted, the kernel will reset the watermark and start allocating new objects from the beginning of the region again.

Finally, the seL4\_CNode\_Revoke() method provided by CNode objects destroys all capabilities derived from the argument capability. Revoking the last capability to a

<sup>&</sup>lt;sup>2</sup>Although the CDT conceptually is a separate data structure, it is implemented as part of the CNode object and so requires no additional kernel meta-data.

kernel object triggers the *destroy* operation on the now unreferenced object. This simply cleans up any in-kernel dependencies between it, other objects and the kernel.

By calling seL4\_CNode\_Revoke() on the original capability to an untyped memory object, the user removes all of the untyped memory object's children—that is, all capabilities pointing to objects in the untyped memory region. Thus, after this invocation there are no valid references to any object within the untyped region, and the region may be safely retyped and reused.

#### 2.4.2 Summary of Object Sizes

When retyping untyped memory it is useful to know how much memory the object will require. Object sizes are defined in libsel4.

Note that CNodes and Untyped Objects have variables sizes. When retyping untyped memory into CNodes or breaking an Untyped Object into smaller Untyped Objects, the size\_bits argument to seL4\_Untyped\_Retype() is used to specify the size of the resulting objects. For all other object types, the size is fixed, and the size\_bits argument to seL4\_Untyped\_Retype() is ignored.

A single call to seL4\_Untyped\_Retype() can retype a single Untyped Object into multiple objects. The number of objects to create is specified by its num\_objects argument. All created objects must be of the same type, specified by the type argument. In the case of variable-sized objects, each object must also be of the same size. If the size of the memory area needed (calculated by the object size multiplied by num\_objects) is greater than the remaining unallocated memory of the Untyped Object, an error will result.

## Chapter 3

## Capability Spaces

Recall from Section 2.1 that seL4 implements a capability-based access control model. Each userspace thread has an associated *capability space* (CSpace) that contains the capabilities that the thread possesses, thereby governing which resources the thread can access.

Recall that capabilities reside within kernel-managed objects known as CNodes. A CNode is a table of slots, each of which may contain a capability. This may include capabilities to further CNodes, forming a directed graph. Conceptually a thread's CSpace is the portion of the directed graph that is reachable starting with the CNode capability that is its CSpace root.

A CSpace address refers to an individual slot (in some CNode in the CSpace), which may or may not contain a capability. Threads refer to capabilities in their CSpaces (e.g. when making system calls) using the address of the slot that holds the capability in question. An address in a CSpace is the concatenation of the indices of the CNode capabilities forming the path to the destination slot; we discuss this further in Section 3.3.

Recall that capabilities can be copied and moved within CSpaces, and also sent in messages (message sending will be described in detail in Section 4.2.2). Furthermore, new capabilities can be *minted* from old ones with a subset of their rights. Recall, from Section 2.4.1, that seL4 maintains a capability derivation tree (CDT) in which it tracks the relationship between these copied capabilities and the originals. The revoke method removes all capabilities (in all CSpaces) that were derived from a selected capability. This mechanism can be used by servers to restore sole authority to an object they have made available to clients, or by managers of untyped memory to destroy the objects in that memory so it can be retyped.

seL4 requires the programmer to manage all in-kernel data structures, including CSpaces, from userspace. This means that the userspace programmer is responsible for constructing CSpaces as well as addressing capabilities within them. This chapter first discusses capability and CSpace management, before discussing how capabilities are addressed within CSpaces, i.e. how applications can refer to individual capabilities within their CSpaces when invoking methods.

#### 3.1 Capability and CSpace Management

#### 3.1.1 CSpace Creation

CSpaces are created by creating and manipulating CNode objects. When creating a CNode the user must specify the number of slots that it will have, and this determines the amount of memory that it will use. Each slot requires 16 bytes of physical memory and has the capacity to hold exactly one capability. Like any other object, a CNode must be created by calling seL4\_Untyped\_Retype() on an appropriate amount of untyped memory (see Section 2.4.2). The caller must therefore have a capability to enough untyped memory as well as enough free capability slots available in existing CNodes for the seL4\_Untyped\_Retype() invocation to succeed.

#### 3.1.2 CNode Methods

Capabilities are managed largely through invoking CNode methods.

CNodes support the following methods:

- seL4\_CNode\_Mint() creates a new capability in a specified CNode slot from an existing capability. The newly created capability may have fewer rights than the original and a different guard (see Section 3.3.1). seL4\_CNode\_Mint() can also create a badged capability (see Section 4.2.1) from an unbadged one.
- seL4\_CNode\_Copy() is similar to seL4\_CNode\_Mint(), but the newly created capability has the same badge and guard as the original.
- seL4\_CNode\_Move() moves a capability between two specified capability slots. You cannot move a capability to the slot in which it is currently.
- seL4\_CNode\_Mutate() can move a capability similarly to seL4\_CNode\_Move() and also
  reduce its rights similarly to seL4\_CNode\_Mint(), although without an original
  copy remaining.
- seL4\_CNode\_Rotate() moves two capabilities between three specified capability slots. It is essentially two seL4\_CNode\_Move() invocations: one from the second specified slot to the first, and one from the third to the second. The first and third specified slots may be the same, in which case the capability in it is swapped with the capability in the second slot. The method is atomic; either both or neither capabilities are moved.
- seL4\_CNode\_Delete() removes a capability from the specified slot.
- seL4\_CNode\_Revoke() is equivalent to calling seL4\_CNode\_Delete() on each derived child of the specified capability. It has no effect on the capability itself, except in very specific circumstances outlined in Section 3.2.
- seL4\_CNode\_SaveCaller() moves a kernel-generated reply capability of the current thread from the special TCB slot it was created in, into the designated CSpace slot.

seL4\_CNode\_CancelBadgedSends() cancels any outstanding sends that use the same badge and object as the specified capability.

#### 3.1.3 Capabilities to Newly-Retyped Objects

When retyping untyped memory into objects with seL4\_Untyped\_Retype(), capabilities to the newly-retyped objects are placed in consecutive slots in a CNode specified by its root, node\_index, and node\_depth arguments. The node\_offset argument specifies the index into the CNode at which the first capability will be placed. The num\_objects argument specifies the number of capabilities (and, hence, objects) to create. All slots must be empty or an error will result. All resulting capabilities will be placed in the same CNode.

#### 3.1.4 Capability Rights

As mentioned previously, some capability types have access rights associated with them. Currently, access rights are associated with capabilities for Endpoints (see Chapter 4), Notifications (see Chapter 5) and Pages (see Chapter 7). The access rights associated with a capability determine the methods that can be invoked. seL4 supports three orthogonal access rights, which are Read, Write and Grant. The meaning of each right is interpreted relative to the various object types, as detailed in Table 3.1.

When an object is first created, the initial capability that refers to it carries the maximum set of access rights. Other, less-powerful capabilities may be manufactured from this original capability, using methods such as seL4\_CNode\_Mint() and seL4\_CNode\_Mutate(). If a greater set of rights than the source capability is specified for the destination capability in either of these invocations, the destination rights are silently downgraded to those of the source.

| Type                 | Read   | Write  | Grant   |
|----------------------|--|--|---|
| Endpoint             | Required to receive.                                 | Required to send.  | Required to send capabilities (including reply capabilities). |
| Notification<br>Page | Required to wait. Required to map the page readable. | Required to signal.<br>Required to map the<br>page writable. | N/A<br>N/A  |

Table 3.1: seL4 access rights.

#### 3.1.5 Capability Derivation Tree

As mentioned in Section 2.4.1, seL4 keeps track of capability derivations in a capability derivation tree.

Various methods, such as seL4\_CNode\_Copy() or seL4\_CNode\_Mint(), may be used to create derived capabilities. Not all capabilities support derivation. In general, only original capabilities support derivation invocations, but there are exceptions. Table 3.2

summarises the conditions that must be met for capability derivation to succeed for the various capability types, and how capability-derivation failures are reported in each case. The capability types not listed can be derived once.

| Cap Type   | Conditions for Derivation  | Error Code on Derivation<br>Failure                                     |
|--|--|---|
| ReplyCap<br>IRQControl<br>Untyped                    | Cannot be derived<br>Cannot be derived<br>Must not have children (Sec- | Dependent on syscall Dependent on syscall seL4_RevokeFirst              |
| Page Table Page Directory IO Page Table (IA-32 only) | tion 3.2) Must be mapped Must be mapped Must be mapped                 | seL4_IllegalOperation<br>seL4_IllegalOperation<br>seL4_IllegalOperation |

**Table 3.2:** Capability derivation.

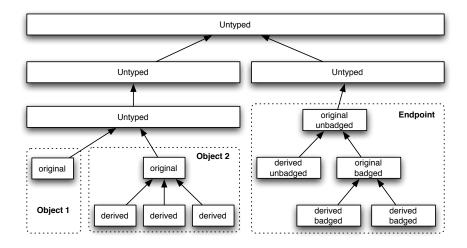


Figure 3.1: Example capability derivation tree.

Figure 3.1 shows an example capability derivation tree that illustrates a standard scenario: the top level is a large untyped capability, the second level splits this capability into two regions covered by their own untyped caps, both are children of the first level. The third level on the left is a copy of the level 2 untyped capability. Untyped capabilities when copied always create children, never siblings. In this scenario, the untyped capability was typed into two separate objects, creating two capabilities on level 4, both are the original capability to the respective object, both are children of the untyped capability they were created from.

Ordinary original capabilities can have one level of derived capabilities. Further copies of these derived capabilities will create siblings, in this case remaining on level 5. There is an exception to this scheme for Endpoint and Notification capabilities — they support an additional layer of depth though *badging*. The original Endpoint or *Notification* capability will be unbadged. Using the mint method, a copy of the capability with a specific *badge* can be created (see Section 4.2.1, Section 5.1). This new, badged

capability to the same object is treated as an original capability (the "original badged endpoint capability") and supports one level of derived children like other capabilities.

#### 3.2 Deletion and Revocation

Capabilities in seL4 can be deleted and revoked. Both methods primarily affect capabilities, but they can have side effects on objects in the system where the deletion or revocation results in the destruction of the last capability to an object.

As described above, seL4\_CNode\_Delete() will remove a capability from the specified CNode slot. Usually, this is all that happens. If, however, it was the last typed capability to an object, this object will now be destroyed by the kernel, cleaning up all remaining in-kernel references and preparing the memory for re-use.

If the object to be destroyed was a capability container, i.e. a TCB or CNode, the destruction process will delete each capability held in the container, prior to destroying the container. This may result in the destruction of further objects if the contained capabilities are the last capabilities.<sup>1</sup>

The seL4\_CNode\_Revoke() method will seL4\_CNode\_Delete() all CDT children of the specified capability, but will leave the capability itself intact. If any of the revoked child capabilities were the last capabilities to an object, the appropriate destroy operation is triggered.

Note: sel4\_CNode\_Revoke() may only partially complete in two specific circumstances. The first being where a CNode containing the last capability to the TCB of the thread performing the revoke (or the last capability to the TCB itself) is deleted as a result of the revoke. In this case the thread performing the revoke is destroyed during the revoke and the revoke does not complete. The second circumstance is where the storage containing the capability that is the target of the revoke is deleted as a result of the revoke. In this case, the authority to perform the revoke is removed during the operation and the operation stops part way through. Both these scenarios can be and should be avoided at user-level by construction.

Note that for page tables and page directories seL4\_CNode\_Revoke() will not revoke frame capabilities mapped into the address space. They will only be unmapped from the space.

<sup>&</sup>lt;sup>1</sup>The recursion is limited as if the last capability to a CNode is found within the container, the found CNode is not destroyed. Instead, the found CNode is made unreachable by moving the capability pointing to the found CNode into the found cnode itself, by swapping the capability with the first capability in the found cnode, and then trying to delete the swapped capability instead. This breaks the recursion.

The result of this approach is that deleting the last cap to the root CNode of a CSpace does not recursively delete the entire CSpace. Instead, it deletes the root CNode, and the branches of the tree become unreachable, potentially including the deleting of some of the unreachable CNode's caps to make space for the self-referring capability. The practical consequence of this approach is that CSpace deletion requires user-level to delete the tree leaf first if unreachable CNodes are to be avoided. Alternatively, any resulting unreachable CNodes can be cleaned up via revoking a covering untyped capability, however this latter approach may be more complex to arrange by construction at user-level.

#### 3.3 CSpace Addressing

When performing a system call, a thread specifies to the kernel the capability to be invoked by giving an address in its CSpace. This address refers to the specific slot in the caller's CSpace that contains the capability to be invoked.

CSpaces are designed to permit sparsity, and the process of looking-up a capability address must be efficient. Therefore, CSpaces are implemented as guarded page tables.

As explained earlier, a CSpace is a directed graph of CNode objects, and each CNode is a table of slots, where each slot can either be empty, or contain a capability, which may refer to another CNode. Recall from Section 2.3 that the number of slots in a CNode must be a power of two. A CNode is said to have a radix, which is the power to which two is raised in its size. That is, if a CNode has  $2^k$  slots, its radix would be k. The kernel stores a capability to the root CNode of each thread's CSpace in the thread's TCB. Conceptually, a CNode capability stores not only a reference to the CNode to which it refers, but also carries a guard value, explained in Section 3.3.1.

#### 3.3.1 Capability Address Lookup

Like a virtual memory address, a capability address is simply an integer. Rather than referring to a location of physical memory (as does a virtual memory address), a capability address refers to a capability slot. When looking up a capability address presented by a userspace thread, the kernel first consults the CNode capability in the thread's TCB that defines the root of the thread's CSpace. It then compares that CNode's guard value against the most significant bits of the capability address. If the two values are different, lookup fails. Otherwise, the kernel then uses the next most-significant radix bits of the capability address as an index into the CNode to which the CNode capability refers. The slot s identified by these next radix bits might contain another CNode capability or contain something else (including nothing). If s contains a CNode capability c and there are remaining bits (following the radix bits) in the capability address that have yet to be translated, the lookup process repeats, starting from the CNode capability c and using these remaining bits of the capability address. Otherwise, the lookup process terminates successfully; the capability address in question refers to the capability slot s.

Figure 3.2 demonstrates a valid CSpace with the following features:

- a top level CNode object with a 12-bit guard set to 0x000 and 256 slots;
- a top level CNode with direct object references;
- a top level CNode with two second-level CNode references;
- second level CNodes with different guards and slot counts:
- a second level CNode that contains a reference to a top level CNode;
- a second level CNode that contains a reference to another CNode where there are some bits remaining to be translated;

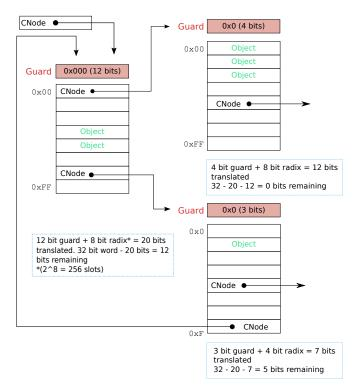


Figure 3.2: An example CSpace demonstrating object references at all levels, various guard and radix sizes and internal CNode references.

- a second level CNode that contains a reference to another CNode where there are no bits remaining to be translated; and
- object references in the second level CNodes.

It should be noted that Figure 3.2 demonstrates only what is possible, not what is usually practical. Although the CSpace is legal, it would be reasonably difficult to work with due to the small number of slots and the circular references within it.

#### 3.3.2 Addressing Capabilities

A capability address is stored in a CPointer (abbreviated CPTR), which is an unsigned integer variable. Capabilities are addressed in accordance with the translation algorithm described above. Two special cases involve addressing CNode capabilities themselves and addressing a range of capability slots.

Recall that the translation algorithm described above will traverse CNode capabilities while there are address bits remaining to be translated. Therefore, in order to address a CNode capability, the user must supply not only a capability address but also specify the maximum number of bits of the capability address that are to be translated, called the *depth limit*.

Certain methods, such as seL4\_Untyped\_Retype(), require the user to provide a range of capability slots. This is done by providing a base capability address, which refers

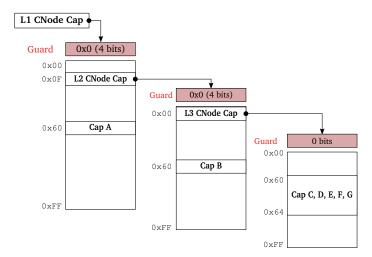


Figure 3.3: An arbitrary CSpace layout.

to the first slot in the range, together with a window size parameter, specifying the number of slots (with consecutive addresses, following the base slot) in the range.

Figure 3.3 depicts an example CSpace. In order to illustrate these ideas, we determine the address of each of the 10 capabilities in this CSpace.

- Cap A. The first CNode has a 4-bit guard set to 0x0, and an 8-bit radix. Cap A resides in slot 0x60 so it may be referred to by any address of the form 0x060xxxxx (where xxxxx is any number, because the translation process terminates after translating the first 12 bits of the address). For simplicity, we usually adopt the address 0x060000000.
- Cap B. Again, the first CNode has a 4-bit guard set to 0x0, and an 8-bit radix. The second CNode is reached via the L2 CNode Cap. It also has a 4-bit guard of 0x0 and Cap B resides at index 0x60. Hence, Cap B's address is 0x00F06000. Translation of this address terminates after the first 24 bits.
- Cap C. This capability is addressed via both CNodes. The third CNode is reached via the L3 CNode Cap, which resides at index 0x00 of the second CNode. The third CNode has no guard and Cap C is at index 0x60. Hence, its address is 0x00F00060. Translation of this address leaves 0 bits untranslated.
- Caps C–G. This range of capability slots is addressed by providing a base address (which refers to the slot containing Cap C) of 0x00F00060 and a window size of 5.
- **L2 CNode Cap.** Recall that to address a CNode capability, the user must supply not only a capability address but also specify the depth limit, which is the maximum number of bits to be translated. L2 CNode Cap resides at offset 0x0F of the first CNode, which has a 4-bit guard of 0x0. Hence, its address is 0x00F00000, with a depth limit of 12 bits.
- **L3 CNode Cap.** This capability resides at index 0x00 of the second CNode, which is reached by the L2 CNode Cap. The second CNode has a 4-bit guard of 0x0.

Hence, the capability's address is 0x00F00000 with a depth limit of 24 bits. Note that the addresses of the L2 and L3 CNode Caps are the same, but that their depth limits are different.

In summary, to refer to any capability (or slot) in a CSpace, the user must supply its address. When the capability might be a CNode, the user must also supply a depth limit. To specify a range of capability slots, the user supplies a starting address and a window size.

#### 3.4 Lookup Failure Description

When a capability lookup fails, a description of the failure is given to either the calling thread or the thread's exception handler in its IPC buffer. The format of the description is always the same but may occur at varying offsets in the IPC buffer depending on how the error occurred. The description format is explained below. The first word indicates the type of lookup failure and the meaning of later words depend on this.

#### 3.4.1 Invalid Root

A CSpace CPTR root (within which a capability was to be looked up) is invalid. For example, the capability is not a CNode cap.

| Data       | Meaning          |
|------------|------------------|
| Offset + 0 | seL4_InvalidRoot |

#### 3.4.2 Missing Capability

A capability required for an invocation is not present or does not have sufficient rights.

| Data                            | Meaning                |
|---------------------------------|------------------------|
| Offset + 0                      | seL4_MissingCapability |
| Offset + seL4_CapFault_BitsLeft | Bits left              |

#### 3.4.3 Depth Mismatch

When resolving a capability, a CNode was traversed that resolved more bits than was left to decode in the CPTR or a non-CNode capability was encountered while there were still bits remaining to be looked up.

| Data                             | Meaning                                |
|----------------------------------|--|
| Offset + 0                       | seL4_DepthMismatch                     |
| Offset + seL4_CapFault_BitsLeft  | Bits of CPTR remaining to decode       |
| Offset + seL4_CapFault_DepthMis- | Bits that the current CNode being tra- |
| match_BitsFound                  | versed resolved                        |

#### 3.4.4 Guard Mismatch

When resolving a capability, a CNode was traversed with a guard size larger than the number of bits remaining or the CNode's guard did not match the next bits of the CPTR being resolved.

| Data  | Meaning   |
|---|---|
| Offset + 0<br>Offset + seL4_CapFault_BitsLeft       | seL4_GuardMismatch Bits of CPTR remaining to decode |
| Offset + seL4_CapFault_GuardMis-                    | The CNode's guard                                   |
| match_GuardFound                                    | TIL CINI 1 2 1 .                                    |
| Offset + seL4_CapFault_GuardMis-<br>match_BitsFound | The CNode's guard size                              |

## Chapter 4

## Message Passing (IPC)

The seL4 microkernel provides a message-passing IPC mechanism for communication between threads. The same mechanism is also used for communication with kernel-provided services. Messages are sent by invoking a capability to a kernel object. Messages sent to Endpoints are destined for other threads, while messages sent to other objects are processed by the kernel. This chapter describes the common message format, endpoints, and how they can be used for communication between applications.

### 4.1 Message Registers

Each message contains a number of message words and optionally a number of capabilities. The message words are sent to or received from a thread by placing them in its message registers. The message registers are numbered and the first few message registers are implemented using physical CPU registers, while the rest are backed by a fixed region of memory called the *IPC buffer*. The reason for this design is efficiency: very short messages need not use the memory. The IPC buffer is assigned to the calling thread (see Section 6.1 and Section 10.3.24).

Every IPC message also has a tag (structure seL4\_MessageInfo\_t). The tag consists of four fields: the label, message length, number of capabilities (the extraCaps field) and the capsUnwrapped field. The message length and number of capabilities determine either the number of message registers and capabilities that the sending thread wishes to transfer, or the number of message registers and capabilities that were actually transferred. The label is not interpreted by the kernel and is passed unmodified as the first data payload of the message. The label may, for example, be used to specify a requested operation. The capsUnwrapped field is used only on the receive side, to indicate the manner in which capabilities were received. It is described in Section 4.2.2.

The kernel assumes that the IPC buffer contains a structure of type sel4\_IPCBuffer as defined in Table 4.1. The kernel uses as many physical registers as possible to transfer IPC messages. When more arguments are transferred than physical message registers are available, the kernel begins using the IPC buffer's msg field to transfer arguments. However, it leaves room in this array for the physical message registers. For example, if an IPC transfer or kernel object invocation required 4 message registers (and there

| Type                                   | Name                 | Description  |
|--|----------------------|--|
| seL4_MessageInfo_t                     | tag                  | Message tag  |
| seL4_Word[]                            | msg                  | Message contents   |
| $\mathtt{seL4}\_\mathtt{Word}$         | userData             | Base address of the structure, used by supporting user libraries |
| $\mathtt{seL4\_CPtr[]}$ $(in)$         | caps                 | Capabilities to transfer   |
| $\mathtt{seL4\_CapData\_t}$ [] $(out)$ | badges               | Badges for endpoint capabilities received                        |
| seL4_CPtr                              | receiveCNode         | CPTR to a CNode from which to find the receive slot              |
| seL4_CPtr                              | receiveIndex         | CPTR to the receive slot relative to receiveCNode                |
| $\mathtt{seL4}\_\mathtt{Word}$         | ${\tt receiveDepth}$ | Number of bits of receiveIndex to use                            |

Table 4.1: Fields of the seL4\_IPCBuffer structure. Note that badges and caps use the same area of memory in the structure.

are only 2 physical message registers available on this architecture) then arguments 1 and 2 would be transferred via message registers and arguments 3 and 4 would be in msg[2] and msg[3]. This allows the user-level object-invocation stubs to copy the arguments passed in physical registers to the space left in the msg array if desired. The situation is similar for the tag field. There is space for this field in the seL4\_IPCBuffer structure, which the kernel ignores. User level stubs may wish to copy the message tag from its CPU register to this field, although the user level stubs provided with the kernel do not do this.

### 4.2 Endpoints

Endpoints allow a small amount of data and capabilities (namely the IPC buffer) to be transferred between two threads. Endpoint objects are invoked directly using the seL4 system calls described in Section 2.2.

IPC Endpoints uses a rendezvous model and as such is synchronous and blocking. An Endpoint object may queue threads either to send or to receive. If no receiver is ready, threads performing the seL4\_Send() or seL4\_Call() system calls will wait in a queue for the first available receiver. Likewise, if no sender is ready, threads performing the seL4\_Recv() system call or the second half of seL4\_ReplyRecv() will wait for the first available sender.

#### 4.2.1 Endpoint Badges

Endpoint capabilities may be *minted* to create a new endpoint capability with a *badge* attached to it, a data word chosen by the invoker of the *mint* operation. When a message is sent to an endpoint using a badged capability, the badge is transferred to the receiving thread's badge register.

4.2. ENDPOINTS 21

An endpoint capability with a zero badge is said to be *unbadged*. Such a capability can be badged with the seL4\_CNode\_Mutate() or seL4\_CNode\_Mint() invocations on the CNode containing the capability. Endpoint capabilities with badges cannot be unbadged, rebadged or used to create child capabilities with different badges.

Only the low 28 bits of the badge are available for use. The kernel will silently ignore any usage of the high 4 bits.

#### 4.2.2 Capability Transfer

Messages may contain capabilities, which will be transferred to the receiver, provided that the endpoint capability invoked by the sending thread has Grant rights. An attempt to send capabilities using an endpoint capability without the Grant right will result in transfer of the raw message, without any capability transfer.

Capabilities to be sent in a message are specified in the sending thread's IPC buffer in the caps field. Each entry in that array is interpreted as a CPTR in the sending thread's capability space. The number of capabilities to send is specified in the extraCaps field of the message tag.

The receiver specifies the slot in which it is willing to receive a capability, with three fields within the IPC buffer: receiveCNode, receiveIndex and receiveDepth. These fields specify the root CNode, capability address and number of bits to resolve, respectively, to find the slot in which to put the capability. Capability addressing is described in Section 3.3.2.

A received capability has the same rights as the original, except if the *receiving* end-point capability lacks the Write right. In this case, the rights on the sent capability are *diminished*, by stripping the Write right from the received copy of the capability.

Note that receiving threads may specify only one receive slot, whereas a sending thread may include multiple capabilities in the message. Messages containing more than one capability may be interpreted by kernel objects. They may also be sent to receiving threads in the case where some of the extra capabilities in the message can be unwrapped.

If the n-th capability in the message refers to the endpoint through which the message is sent, the capability is *unwrapped*: its badge is placed into the n-th position of the receiver's badges array, and the kernel sets the n-th bit (counting from the least significant) in the capsUnwrapped field of the message tag. The capability itself is not transferred, so the receive slot may be used for another capability.

If a receiver gets a message whose tag has an extraCaps of 2 and a capsUnwrapped of 2, then the first capability in the message was transferred to the specified receive slot and the second capability was unwrapped, placing its badge in badges[1]. There may have been a third capability in the sender's message which could not be unwrapped.

#### **4.2.3** Errors

Errors in capability transfers can occur at two places: in the send phase or in the receive phase. In the send phase, all capabilities that the caller is attempting to send

are looked up to ensure that they exist before the send is initiated in the kernel. If the lookup fails for any reason, seL4\_Send() and seL4\_Call() system calls immediately abort and no IPC or capability transfer takes place. The system call will return a lookup failure error as described in Section 10.1.

In the receive phase, seL4 transfers capabilities in the order that they are found in the sending thread's IPC buffer caps array and terminates as soon as an error is encountered. Possible error conditions are:

- A source capability cannot be looked up. Although the presence of the source capabilities is checked when the sending thread performs the send system call, this error may still occur. The sending thread may have been blocked on the endpoint for some time before it was paired with a receiving thread. During this time, its CSpace may have changed and the source capability pointers may no longer be valid.
- The destination slot cannot be looked up. Unlike the send system call, the seL4\_Recv() system call does not check that the destination slot exists and is empty before it initiates the receive. Hence, the seL4\_Recv() system call will not fail with an error if the destination slot is invalid and will instead transfer badged capabilities until an attempt to save a capability to the destination slot is made.
- The capability being transferred cannot be derived. See Section 3.1.5 for details.

An error will not void the entire transfer, it will just end it prematurely. The capabilities processed before the failure are still transferred and the extraCaps field in the receiver's IPC buffer is set to the number of capabilities transferred up to failure. No error message will be returned to the receiving thread in any of the above cases.

# Chapter 5

# **Notifications**

Notifications are a simple, non-blocking signalling mechanism that logically represents a set of binary semaphores.

# 5.1 Notification Objects

A Notification object contains a single data word, called the *notification word*. Such an object supports two operations: seL4\_Signal() and seL4\_Wait().

Notification capabilities can be badged, using seL4\_CNode\_Mutate() or seL4\_CNode\_Mint(), just like Endpoint capabilities (see Section 4.2.1). As with Endpoint capabilities, badged Notification capabilities cannot be unbadged, rebadged or used to create child capabilities with different badges.

# 5.2 Signalling, Polling and Waiting

The seL4\_Signal() method updates the notification word by bit-wise or-ing it with the badge of the invoked notification capability. It also unblocks the first thread waiting on the notification (if any). As such, seL4\_Signal() works like concurrently signalling multiple semaphores (those indicated by the bits set in the badge). If the signal sender capability was unbadged or 0-badged, the operation degrades to just waking up the first thread waiting on the notification (also see below).

The seL4\_Wait() method works similarly to a select-style wait on the set of semaphores: If the notification word is zero at the time seL4\_Wait() is called, the invoker blocks. Else, the call returns immediately, setting the notification word to zero and returning to the invoker the previous notification-word value.

The seL4\_Pol1() is the same as seL4\_Wait(), except if no signals are pending (the notification word is 0) the call will return immediately without blocking.

If threads are waiting on the Notification object at the time seL4\_Signal() is invoked, the first queued thread receives the notification. All other threads keep waiting until the next time the notification is signalled.

If seL4\_Signal() is invoked with an unbadged or 0-badged capability, the first queued thread is unblocked with a zero return value. If no thread is waiting, the seL4\_Signal() operation with an unbadged capability has no effect.

# 5.3 Binding Notifications

Notification objects and TCBs can be bound together in a 1-to-1 relationship through the seL4\_TCB\_BindNotification() invocation. When a Notification is bound to a TCB, signals to that notification object will be delivered even if the thread is receiving from an IPC endpoint. To distinguish whether the received message was a notification or an IPC, developers should check the badge value. By reserving a specific badge (or range of badges) for capabilities to the bound notification — distinct from endpoint badges — the message source can be determined.

Once a notification has been bound, the only thread that may perform seL4\_Wait() on the notification is the bound thread.

# Chapter 6

# Threads and Execution

# 6.1 Threads

seL4 provides threads to represent an execution context and manage processor time. A thread is represented in seL4 by its thread control block object (TCB). Each TCB has an associated CSpace (see Chapter 3) and VSpace (see Chapter 7) which may be shared with other threads. A TCB may also have an IPC buffer (see Chapter 4), which is used to pass extra arguments during IPC or kernel object invocation that do not fit in the architecture-defined message registers. While it is not compulsory that a thread has an IPC buffer, it will not be able to perform most kernel invocations, as they require cap transfer. Each thread belongs to exactly one security domain (see Section 6.3).

### 6.1.1 Thread Creation

Like other objects, TCBs are created with the seL4\_Untyped\_Retype() method (see Section 2.4). A newly created thread is initially inactive. It is configured by setting its CSpace and VSpace with the seL4\_TCB\_SetSpace() or seL4\_TCB\_Configure() methods and then calling seL4\_TCB\_WriteRegisters() with an initial stack pointer and instruction pointer. The thread can then be activated either by setting the resume\_target parameter in the seL4\_TCB\_WriteRegisters() invocation to true or by seperately calling the seL4\_TCB\_Resume() method. In multicore machines, the thread would be running on the same CPU which originally created the TCB. However, it could be migrated to other CPUs by calling seL4\_TCB\_SetAffinity().

# 6.1.2 Thread Deactivation

The seL4\_TCB\_Suspend() method deactivates a thread. Suspended threads can later be resumed. Their suspended state can be retrieved with the seL4\_TCB\_ReadRegisters() and seL4\_TCB\_CopyRegisters() methods. They can also be reconfigured and reused or left suspended indefinitely if not needed. Threads will be automatically suspended when the last capability to their TCB is deleted.

# 6.1.3 Scheduling

seL4 uses a preemptive round-robin scheduler with 256 priority levels. All threads have a maximum controlled priority (MCP) and a priority, the latter being the effective priority of the thread. When a thread modifies a another threads priority (including itself) it must provide a thread capability from which to use the MCP from. Threads can only set priorities and MCPs to be less than or equal to the provided thread's MCP. The initial task starts with an MCP and priority as the highest priority in the system (seL4\_MaxPrio). Thread priority and MCP can be set with seL4\_TCB\_SetPriority() and seL4\_TCB\_SetMCPriority() methods.

### 6.1.4 Exceptions

Each thread has an associated exception-handler endpoint. If the thread causes an exception, the kernel creates an IPC message with the relevant details and sends this to the endpoint. This thread can then take the appropriate action. Fault IPC messages are described in Section 6.2.

In order to enable exception handlers, a capability to the exception-handler endpoint must exist in the CSpace of the thread that generates the exception. The exception-handler endpoint can be set with the seL4\_TCB\_SetSpace() or seL4\_TCB\_Configure() method. With these methods, a capability address for the exception handler can be associated with a thread. This address is then used to lookup the handler endpoint when an exception is generated. Note, however, that these methods make no attempt to check whether an endpoint capability exists at the specified address in the CSpace of the thread. The capability is only looked up when an exception actually happens and if the lookup fails then no exception message is delivered and the thread is suspended indefinitely.

The exception endpoint must have send and grant rights. Replying to the exception message restarts the thread. For certain exception types, the contents of the reply message may be used to set the values in the registers of the thread being restarted. See Section 6.2 for details.

### 6.1.5 Message Layout of the Read-/Write-Registers Methods

The registers of a thread can be read and written with the seL4\_TCB\_ReadRegisters() and seL4\_TCB\_WriteRegisters() methods. For some registers, the kernel will silently mask certain bits or ranges of bits off, and force them to contain certain values to ensure that they cannot be maliciously set to values that would compromise the running system, or to respect values that the architecture specifications have mandated to be certain values. The register contents are transferred via the IPC buffer.

# 6.2 Faults

A thread's actions may result in a fault. Faults are delivered to the thread's exception handler so that it can take the appropriate action. The fault type is spec-

6.2. FAULTS 27

ified in the message label and is one of: seL4\_Fault\_CapFault, seL4\_Fault\_VMFault, seL4\_Fault\_UnknownSyscall, seL4\_Fault\_UserException, seL4\_Fault\_DebugException, or seL4\_Fault\_NullFault (indicating no fault occurred and this is a normal IPC message).

Fault are delivered in such a way as to imitate a Call from the faulting thread. This means that to send a fault message the fault endpoint must have both write and grant permissions.

### 6.2.1 Capability Faults

Capability faults may occur in two places. Firstly, a capability fault can occur when lookup of a capability referenced by a seL4\_Call() or seL4\_Send() system call failed (seL4\_NBSend() calls on invalid capabilities silently fail). In this case, the capability on which the fault occurred may be the capability being invoked or an extra capability passed in the caps field in the IPC buffer.

Secondly, a capability fault can occur when seL4\_Recv() or seL4\_NBRecv() is called on a capability that does not exist, is not an endpoint or notification capability or does not have receive permissions.

Replying to the fault IPC will restart the faulting thread. The contents of the IPC message are given in Table 6.1.

| Meaning                                    | IPC buffer location                 |
|--|-------------------------------------|
| Address at which to restart execution      | seL4_CapFault_IP                    |
| Capability address                         | seL4_CapFault_Addr                  |
| In receive phase (1 if the fault happened  | ${\tt seL4\_CapFault\_InRecvPhase}$ |
| during a receive system call, 0 otherwise) |                                     |
| Lookup failure description. As described   | seL4_CapFault_LookupFailureType     |
| in Section 3.4                             |                                     |

**Table 6.1:** Contents of an IPC message.

# 6.2.2 Unknown Syscall

This fault occurs when a thread executes a system call with a syscall number that is unknown to seL4. The register set of the faulting thread is passed to the thread's exception handler so that it may, for example, emulate the system call if a thread is being virtualised.

Replying to the fault IPC allows the thread to be restarted and/or the thread's register set to be modified. If the reply has a label of zero, the thread will be restarted. Additionally, if the message length is non-zero, the faulting thread's register set will be updated. In this case, the number of registers updated is controlled with the length field of the message tag.

# 6.2.3 User Exception

User exceptions are used to deliver architecture-defined exceptions. For example, such an exception could occur if a user thread attempted to divide a number by zero.

Replying to the fault IPC allows the thread to be restarted and/or the thread's register set to be modified. If the reply has a label of zero, the thread will be restarted. Additionally, if the message length is non-zero, the faulting thread's register set will be updated. In this case, the number of registers updated is controlled with the length field of the message tag.

# 6.2.4 Debug Exception: Breakpoints and Watchpoints

Debug exceptions are used to deliver trace and debug related events to threads. Breakpoints, watchpoints, trace-events and instruction-performance sampling events are examples. These events are supported for userspace threads when the kernel is configured to include them (when CONFIG\_HARDWARE\_DEBUG\_API is set). The hardware debugging extensions API is supported on the following subset of the platforms that the kernel has been ported to:

- PC99: IA-32 and x86\_64
- Sabrelite (i.MX6)
- Jetson TegraK1
- HiSilicon Hikey
- Raspberry Pi 3
- Odroid-X (Exynos4)
- Xilinx zynq7000

Information on the available hardware debugging resources is presented in the form of the following constants:

seL4\_NumHWBreakpoints: Defines the total number of hardware break registers available, of all types available on the hardware platform. On the ARM Cortex A7 for example, there are 6 exclusive instruction breakpoint registers, and 4 exclusive data watchpoint registers, for a total of 10 monitor registers. On this platform therefore, seL4\_NumHWBreakpoints is defined as 10. The instruction breakpoint registers will always be assigned the lower API-IDs, and the data watchpoints will always be assigned following them.

Additionally, seL4\_NumExclusiveBreakpoints, seL4\_NumExclusiveWatchpoints and seL4\_NumDualFunctionMonitors are defined for each target platform to reflect the number of available hardware breakpoints/watchpoints of a certain type.

6.2. FAULTS 29

seL4\_NumExclusiveBreakpoints: Defines the number of hardware registers capable of generating a fault only on instruction execution. Currently this will be set only on ARM platforms. The API-ID of the first exclusive breakpoint is given in seL4\_FirstBreakpoint. If there are no instruction-break exclusive registers, seL4\_NumExclusiveBreakpoints will be set to 0 and seL4\_FirstBreakpoint will be set to -1.

- seL4\_NumExclusiveWatchpoints: Defines the number of hardware registers capable of generating a fault only on data access. Currently this will be set only on ARM platforms. The API-ID of the first exclusive watchpoint is given in seL4\_FirstWatchpoint. If there are no data-break exclusive registers, seL4\_NumExclusiveWatchpoints will be set to 0 and seL4\_FirstWatchpoint will be set to -1.
- seL4\_NumDualFunctionMonitors: Defines the number of hardware registers capable of generating a fault on either type of access—i.e, the register supports both instruction and data breaks. Currently this will be set only on x86 platforms. The API-ID of the first dual-function monitor is given in seL4\_FirstDualFunctionMonitor. If there are no dual-function break registers, seL4\_NumDualFunctionMonitors will be set to 0 and seL4\_FirstDualFunctionMonitor will be set to -1.

| Value sent                     | IPC buffer location     |
|--------------------------------|-------------------------|
| Breakpoint instruction address | IPCBuffer[0]            |
| Exception reason               | <pre>IPCBuffer[1]</pre> |
| Watchpoint data access address | IPCBuffer[2]            |
| Register API-ID                | IPCBuffer[3]            |

**Table 6.2:** Debug fault message layout. The register API-ID is not returned in the fault message from the kernel on single-step faults.

# 6.2.5 Debug Exception: Single-stepping

The kernel provides support for the use of hardware single-stepping of userspace threads when configured to do so (when CONFIG\_HARDWARE\_DEBUG\_API is set). To this end it exposes the invocation, sel4\_TCB\_ConfigureSingleStepping.

The caller is expected to select an API-ID that corresponds to an instruction breakpoint, to use when setting up the single-stepping functionality (i.e, API-ID from 0 to seL4\_NumexclusiveBreakpoints - 1). However, not all hardware platforms require an actual hardware breakpoint register to provide single-stepping functionality. If the caller's hardware platform requires the use of a hardware breakpoint register, it will use the breakpoint register given to it in bp\_num, and return true in bp\_was\_consumed. If the underlying platform does not need a hardware breakpoint to provide single-stepping, seL4 will return false in bp\_was\_consumed and leave bp\_num unchanged.

If bp\_was\_consumed is true, the caller should not attempt to re-configure bp\_num for Breakpoint or Watchpoint usage until the caller has disabled single-stepping and

released that register, via a subsequent call to seL4\_TCB\_ConfigureSingleStepping, or a fault-reply with n\_instr being 0. Setting num\_instructions to 0 disables single stepping.

On architectures that require an actual hardware registers to be configured for single-stepping functionality, seL4 will restrict the number of registers that can be configured as single-steppers, to one at any given time. The register that is currently configured (if any) for single-stepping will be the implicit bp\_num argument in a single-step debug fault reply.

The kernel's single-stepping, also supports skipping a certain number of instructions before delivering the single-step fault message. Num\_instructions should be set to 1 when single-stepping, or any non-zero integer value to skip that many instructions before resuming single-stepping. This skip-count can also be set in the fault-reply to a single-step debug fault.

| Value sent          | Register set by reply               | IPC buffer location     |
|---------------------|-------------------------------------|-------------------------|
| Breakpoint instruc- | ${\tt num\_instructions}\ to\ skip$ | IPCBuffer[0]            |
| tion address        |                                     |                         |
| Exception reason    | _                                   | <pre>IPCBuffer[1]</pre> |

Table 6.3: Single-step fault message layout.

### **6.2.6** VM Fault

The thread caused a page fault. Replying to the fault IPC will restart the thread. The contents of the IPC message are given below.

| Meaning  | IPC buffer location  |
|--|--|
| Program counter to restart execution at. Address that caused the fault. Instruction fault (1 if the fault was caused by an instruction fetch). | seL4_VMFault_IP<br>seL4_VMFault_SP<br>seL4_VMFault_PrefetchFault |
|  | seL4_VMFault_FSR   |

**Table 6.4:** VM Fault outcome on all architectures.

# 6.3 Domains

Domains are used to isolate independent subsystems, so as to limit information flow between them. The kernel switches between domains according to a fixed, time-triggered schedule. The fixed schedule is compiled into the kernel via the constant CONFIG\_-NUM\_DOMAINS and the global variable ksDomSchedule.

A thread belongs to exactly one domain, and will only run when that domain is active. The seL4\_DomainSet\_Set() method changes the domain of a thread. The caller must possess a Domain cap and the thread's TCB cap. The initial thread starts with a Domain cap (see Section 4.1).

### 6.4 Virtualisation

Hardware execution virtualisation is supported on specific arm and x86 platforms. The interface is exposed through a series of kernel objects, invocations and syscalls that allow the user to take advantage of hardware virtualisation features.

Hardware virtualisation allows for a thread to perform instructions and operations as if it were running at a higher privilege level. As higher privilege levels typically have access to additional machine registers and other pieces of state a VCPU object is introduced to act as storage for this state. For simplicity we refer to this virtualised higher privileged level as 'guest mode'. VCPUs are bound in a one-to-one relationship with a TCB in order to provide a thread with this ability to run in higher privilege mode. See the section on ARM or x86 for more precise details.

VCPU objects also have additional, architecture specific, invocations for manipulating the additional state or other virtualisation controls provided by the hardware. Binding of a VCPU to a TCB is done by an invocation on the VCPU only, and not the TCB.

The provided objects and invocations are, generally speaking, the thinnest possible shim over the underlying hardware primitives and operations. As a result an in depth familiarity with the underlying architecture specific harwdare mechanisms is required to use these objects, and such familiarity is therefore assumed in description.

# 6.4.1 ARM

When a TCB has a bound VCPU it is allowed to have the mode portion of the cpsr register set to values other than user. Specifically it may have any value other than hypervisor.

TODO: this section needs more detail

#### 6.4.2 x86

A TCB with a bound VCPU has two execution modes; one is the original thread just as if there was no bound VCPU, and the other is the guest mode execution using the VCPU. Switching from regular execution mode into the guest execution mode is done by using the seL4\_VMEnter() syscall. Executing this syscall causes the thread, whenever it is scheduled thereafter, to execute using the higher privlidged mode controlled by the VCPU. Should the guest execution mode generate any kind of fault, or if a message arrives on the TCBs bound notification, the TCB will be switched back to regular mode and the seL4\_VMEnter() syscall will return with a message indicating the reason for return.

VCPU\_WriteVMCS() invocations. These are very thin wrappers around the hardware vmread and vmwrite instructions and the kernel merely does enough validation on the parameters to ensure the VCPU is not configured to run in such a way as to violate any kernel properties. For example, it is not possible to disable the use of External Interrupt Exiting, as this would prevent the kernel from receiving timer interrupts and allow the thread to monopolise CPU time.

Memory access of the guest execution mode is controlled by requiring the use of Extended Page Tables (EPT). A series of EPT related paging structure objects (EPTPML4, EPTPDPT, EPTPD, EPTPT) exist and are manipulated in exactly the same manner as the objects for the regular virtual address space. Once constructed a TCB can be given an EPTPML4 as an EPT root with seL4\_TCB\_SetEPTRoot(), which serves as the vspace root when executing in guest mode, with the vspace root set with seL4\_TCB\_SetSPace() or seL4\_TCB\_Configure() continuing to provide translation when the TCB is executing in its normal mode.

Direct access to I/O ports can be given to the privlidged execution mode through the seL4\_X86\_VCPU\_EnableIOPort() invocation and allows the provided I/O port capability to be linked to the VCPU, and a subset of its I/O port range to be made accessible to the VCPU. Linking means that an I/O port capability can only be used in a single seL4\_X86\_VCPU\_EnableIOPort() invocation and a second invocation will undo the previous one. The link also means that if the I/O port capability is deleted for any reason the access will be correspondingly removed from the VCPU.

# Chapter 7

# Address Spaces and Virtual Memory

A virtual address space in seL4 is called a VSpace. In a similar way to a CSpace (see Chapter 3), a VSpace is composed of objects provided by the microkernel. Unlike CSpaces, these objects for managing virtual memory largely correspond to those of the hardware; that is, a page directory pointing to page tables, which in turn map physical frames. The kernel also includes ASID Pool and ASID Control objects for tracking the status of address spaces.

These VSpace-related objects are sufficient to implement the hardware data structures required to create, manipulate, and destroy virtual memory address spaces. It should be noted that, as usual, the manipulator of a virtual memory space needs the appropriate capabilities to the required objects.

# 7.1 Overview

**7.1.0.0.1 IA-32** IA-32 processors have a two-level page-table structure. The top-level page directory covers a 4 GiB range and each page table covers a 4 MiB range. Frames can be 4 KiB or 4 MiB. Before a 4 KiB frame can be mapped, a page table covering the range that the frame will be mapped into must have been mapped, otherwise seL4 will return an error. 4 MiB frames are mapped directly into the page directory, thus, a page table does not need to be mapped first.

**7.1.0.0.2 ARM** ARM processors also have a two-level page-table structure. The top-level page directory covers a range of 4 GiB and each page table covers a 1 MiB range. Four page sizes are allowed: 4 KiB, 64 KiB, 1 MiB and 16 MiB. 4 KiB and 64 KiB pages are mapped into the second-level page table. Before they can be mapped, a page table covering the range that they will be mapped into must have been installed. 1 MiB and 16 MiB pages are installed directly into the page directory such that it is not necessary to map a page table first. Pages of 4 KiB and 1 MiB size occupy one slot in a page table and the page directory, respectively. Pages of 64 KiB and 16 MiB size occupy 16 slots in a page table and the page directory, respectively.

# 7.2 Objects

**7.2.0.0.1** Page Directory The Page Directory (PD) is the top-level page table of the two-level page table structure. It has a hardware-defined format, but conceptually contains a number of page directory entries (PDEs). On x86, the Page Directory has no invocations itself, but it is used as an argument to several other virtual-memory related object invocations.

On ARM, the highest level page directory (Page Directory on aarch32 and global page directory on aarch64) objects possess a few invocations for the user to do cache maintenance operations:

```
seL4_ARM_PageDirectory_Clean_Data()

seL4_ARM_PageDirectory_Invalidate_Data()

seL4_ARM_PageDirectory_CleanInvalidate_Data()

seL4_ARM_PageDirectory_Unify_Instruction()

seL4_ARM_PageGlobalDirectory_Clean_Data()

seL4_ARM_PageGlobalDirectory_Invalidate_Data()

seL4_ARM_PageGlobalDirectory_CleanInvalidate_Data()

seL4_ARM_PageGlobalDirectory_Unify_Instruction()
```

By making these cache related operations invocations on page directory capabilities in addition to the page capabilities themselves, the API allows users more flexible policy options. For example, a process that has delegated a page directory can conduct cache operations on all frames mapped from that capability without access to those capabilities directly.

**7.2.0.0.2** Page Table The Page Table (PT) object forms the second level of the page-table structure. It contains a number of slots, each of which contains a page-table entry (PTE).

Page Table objects possess only two methods:

```
seL4_ARM_PageTable_Map()
seL4_x86_PageTable_Map()
```

Takes a Page Directory capability as an argument, and installs a reference to the invoked Page Table in a specified slot in the Page Directory.

```
seL4_ARM_PageTable_Unmap()
seL4_x86_PageTable_Unmap()
```

Removes the reference to the invoked Page Table from its containing Page Directory.

7.2. OBJECTS 35

**7.2.0.0.3** Page A Page object is a region of physical memory that is used to implement virtual memory pages in a virtual address space. The Page object has the following methods:

```
seL4_ARM_Page_Map()
seL4_x86_Page_Map()
```

Takes a Page Directory capability as an argument and installs a reference to the given Page in the PD or PT slot corresponding to the given address.

```
seL4_ARM_Page_Remap()
seL4_x86_Page_Remap()
```

Changes the permissions of an existing mapping.

```
seL4_ARM_Page_Unmap()
seL4_x86_Page_Unmap()
```

Removes an existing mapping.

The virtual address for a Page mapping must be aligned to the size of the Page and must be mapped to a suitable Page Directory or Page Table. To map a page readable, the capability to the page that is being invoked must have read permissions. To map the page writable, the capability must have write permissions. The requested mapping permissions are specified with an argument of type seL4\_CapRights given to the seL4\_ARM\_Page\_Map() or seL4\_x86\_Page\_Map() method. seL4\_CanRead and seL4\_CanWrite are the only valid permissions on both ARM and IA-32 architectures. If the capability does not have sufficient permissions to authorise the given mapping, then the mapping permissions are silently downgraded.

**7.2.0.0.4 ASID Control** For internal kernel book-keeping purposes, there is a fixed maximum number of applications the system can support. In order to manage this limited resource, the microkernel provides an ASID Control capability. The ASID Control capability is used to generate a capability that authorises the use of a subset of available address-space identifiers. This newly created capability is called an ASID Pool. ASID Control only has a single method:

```
seL4_ARM_ASIDControl_MakePool()
seL4_x86_ASIDControl_MakePool()
```

Together with a capability to Untyped Memory as argument creates an ASID Pool.

The untyped capability given to the seL4\_ARM\_ASIDControl\_MakePool() call must represent a 4K memory object. This will create an ASID pool with enough space for 1024 VSpaces.

**7.2.0.0.5 ASID Pool** An ASID Pool confers the right to create a subset of the available maximum applications. For a VSpace to be usable by an application, it must be assigned to an ASID. This is done using a capability to an ASID Pool. The ASID Pool

object has a single method:

```
seL4_ARM_ASIDPool_Assign()
seL4_x86_ASIDPool_Assign()
```

Assigns an ASID to the VSpace associated with the Page Directory passed in as an argument.

# 7.3 Mapping Attributes

A parameter of type seL4\_ARM\_VMAttributes or seL4\_x86\_VMAttributes is used to specify the cache behaviour of the page being mapped; possible values for ARM that can be bitwise OR'd together are shown in Table 7.1 and an enumeration of valid values for IA-32 are shown in Table 7.2.

| Attribute              | Meaning                                  |
|------------------------|--|
| seL4_ARM_PageCacheable | Enable data in this mapping to be cached |
| seL4_ARM_ParityEnabled | Enable parity checking for this mapping  |
| seL4_ARM_ExecuteNever  | Map this memory as non-executable        |

**Table 7.1:** Virtual memory attributes for ARM page table entries.

| Attribute                       | Meaning  |
|---------------------------------|--|
| seL4_x86_WriteBack              | Read and writes are cached                     |
| seL4_x86_CacheDisabled          | Prevent data in this mapping from being cached |
| ${\tt seL4\_x86\_WriteThrough}$ | Enable write through cacheing for this mapping |
| $seL4\_x86\_WriteCombining$     | Enable write combining for this mapping        |

Table 7.2: Virtual memory attributes for x86 page table entries.

# 7.4 Sharing Memory

seL4 does not allow Page Tables to be shared, but does allow pages to be shared between address spaces. To share a page, the capability to the Page must first be duplicated using the seL4\_CNode\_Copy() method and the new copy must be used in the seL4\_-ARM\_Page\_Map() or seL4\_x86\_Page\_Map() method that maps the page into the second address space. Attempting to map the same capability twice will result in an error.

# 7.5 Page Faults

Page faults are reported to the exception handler of the executed thread. See Section 6.2.6.

# Chapter 8

# Hardware I/O

# 8.1 Interrupt Delivery

Interrupts are delivered as notifications. A thread may configure the kernel to signal a particular Notification object each time a certain interrupt triggers. Threads may then wait for interrupts to occur by calling seL4\_Wait() or seL4\_Pol1() on that Notification.

IRQHandler capabilities represent the ability of a thread to configure a certain interrupt. They have three methods:

- seL4\_IRQHandler\_SetNotification() specifies the Notification the kernel should signal() when an interrupt occurs. A driver may then call seL4\_Wait() or seL4\_-Poll() on this notification to wait for interrupts to arrive.
- seL4\_IRQHandler\_Ack() informs the kernel that the userspace driver has finished processing the interrupt and the microkernel can send further pending or new interrupts to the application.
- seL4\_IRQHandler\_Clear() de-registers the Notification from the IRQHandler object.

When the system first starts, no IRQHandler capabilities are present. Instead, the initial thread's CSpace contains a single IRQControl capability. This capability may be used to produce a single IRQHandler capability for each interrupt available in the system. Typically, the initial thread of a system will determine which IRQs are required by other components in the system, produce an IRQHandler capability for each interrupt, and then delegate the resulting capabilities as appropriate. Methods on IRQControl can be used for creating IRQHandler capabilities for interrupt sources.

# 8.2 x86-Specific I/O

# 8.2.1 Interrupts

In addition to managing IRQHandler capabilities, x86 platforms require the delivery location in the CPU vectors to be configured. Regardless of where an interrupt comes

from (IOAPIC, MSI, etc) it must be assigned a unique vector for delivery, ranging from VECTOR\_MIN to VECTOR\_MAX. The rights to allocate a vector are effectively given through the IRQControl capability and can be considered as the kernel outsourcing the allocation of this namespace to user level.

seL4\_IRQControl\_GetIOAPIC() creates an IRQHandler capability for an IOAPIC interrupt

seL4\_IRQControl\_GetMSI() creates an IRQHandler capability for an MSI interrupt

# 8.2.2 I/O Ports

On x86 platforms, seL4 provides access to I/O ports to user-level threads. Access to I/O ports is controlled by IO Port capabilities. Each IO Port capability identifies a range of ports that can be accessed with it. Reading from I/O ports is accomplished with the seL4\_X86\_IOPort\_In8(), seL4\_X86\_IOPort\_In16(), and seL4\_X86\_IOPort\_In32() methods, which allow for reading of 8-, 16- and 32-bit quantities. Similarly, writing to I/O ports is accomplished with the seL4\_X86\_IOPort\_Out8(), seL4\_X86\_IOPort\_Out16(), and seL4\_X86\_IOPort\_Out32() methods. Each of these methods takes as arguments an IO Port capability and an unsigned integer port, which indicates the I/O port to read from or write to, respectively. In each case, port must be within the range of I/O ports identified by the given IO Port capability in order for the method to succeed.

At system initialisation, the initial thread's CSpace contains the master IO Port capability, which allows access to all I/O ports. Other IO Port capabilities, which authorise access to a specific range of I/O Ports, may be derived from this master capability using the seL4\_CNode\_Mint() method. The range of I/O ports that the newly created capability should identify are specified via the 32-bit badge argument provided to seL4\_CNode\_Mint(). The first port number in the range occupies the top 16 bits of badge, while the last port number in the range occupies the bottom 16 bits. The range is interpreted as being inclusive of these two numbers.

The I/O port methods return error codes upon failure. A seL4\_IllegalOperation code is returned if port access is attempted outside the range allowed by the IO Port capability. Since invocations that read from I/O ports are required to return two values – the value read and the error code – a structure containing two members, result and error, is returned from these API calls.

# 8.2.3 I/O Space

I/O devices capable of DMA present a security risk because the CPU's MMU is by-passed when the device accesses memory. In seL4, device drivers run in user space to keep them out of the trusted computing base. A malicious or buggy device driver may, however, program the device to access or corrupt memory that is not part of its address space, thus subverting security. To mitigate this threat, seL4 provides support for the IOMMU on Intel x86-based platforms. An IOMMU allows memory to be remapped from the device's point of view. It acts as an MMU for the device, restricting the

regions of system memory that it can access. More information can be obtained from Intel's IOMMU documentation [Int11].

Two new objects are provided by the kernel to abstract the IOMMU:

**IOSpace** This object represents the address space associated with a hardware device on the PCI bus. It represents the right to modify a device's memory mappings.

**IOPageTable** This object represents a node in the multilevel page-table structure used by IOMMU hardware to translate hardware memory accesses.

Page capabilities are used to represent the actual frames that are mapped into the I/O address space. A Page can be mapped into either a VSpace or an IOSpace but never into both at the same time.

IOSpace and VSpace fault handling differ significantly. VSpace page faults are redirected to the thread's exception handler (see Section 6.2), which can take the appropriate action and restart the thread at the faulting instruction. There is no concept of an exception handler for an IOSpace. Instead, faulting transactions are simply aborted; the device driver must correct the cause of the fault and retry the DMA transaction.

An initial master IOSpace capability is provided in the initial thread's CSpace. An IOSpace capability for a specific device is created by using the seL4\_CNode\_Mint() method, passing the PCI identifier of the device as the low 16 bits of the badge argument, and a Domain ID as the high 16 bits of the badge argument. PCI identifiers are explained fully in the PCI specification [SA99], but are briefly described here. A PCI identifier is a 16-bit quantity. The first 8 bits identify the bus that the device is on. The next 5 bits are the device identifier: the number of the device on the bus. The last 3 bits are the function number. A single device may consist of several independent functions, each of which may be addressed by the PCI identifier. Domain IDs are explained fully in the Intel IOMMU documentation [Int11]. There is presently no way to query seL4 for how many Domain IDs are supported by the IOMMU and the seL4\_CNode\_Mint() method will fail if an unsupported value is chosen.

The IOMMU page-table structure has three levels. Page tables are mapped into an IOSpace using the seL4\_X86\_IOPageTable\_Map() method. This method takes the IOPageTable to map, the IOSpace to map into and the address to map at. Three levels of page tables must be mapped before a frame can be mapped successfully. A frame is mapped with the seL4\_X86\_Page\_MapIO() method whose parameters are analogous to the corresponding method that maps Pages into VSpaces (see Chapter 7), namely seL4\_X86\_Page\_Map().

Unmapping is accomplished with the usual unmap (see Chapter 7) API call, seL4\_-X86\_Page\_Unmap().

More information about seL4's IOMMU abstractions can be found in [Pal09].

# Chapter 9

# System Bootstrapping

# 9.1 Initial Thread's Environment

The seL4 kernel creates a minimal boot environment for the initial thread. This environment consists of the initial thread's TCB, CSpace and VSpace, consisting of frames that contain the userland image (code/data of the initial thread) and the IPC buffer. The initial thread's CSpace consists of exactly one CNode which contains capabilities to the initial thread's own resources was well as to all available global resources. The CNode size can be configured at compile time (default is  $2^{12}$  slots), but the guard is always chosen so that the CNode resolves exactly 32 bits. This means, the first slot of the CNode has CPTR 0x0, the second slot has CPTR 0x1 etc.

The first 12 slots contain specific capabilities as listed in Table 9.1.

Table 9.1: Initial thread's CNode content.

| Enum Constant                           | Capability   |
|---|--|
| seL4_CapNull                            | null   |
| $\mathtt{seL4\_CapInitThreadTCB}$       | initial thread's TCB                               |
| ${\tt seL4\_CapInitThreadCNode}$        | initial thread's CNode                             |
| ${\tt seL4\_CapInitThreadVSpace}$       | initial thread's VSpace                            |
| ${\tt seL4\_CapIRQControl}$             | global IRQ controller (see Section 8.1)            |
| $\mathtt{seL4\_CapASIDControl}$         | global ASID controller (see Chapter 7)             |
| ${\tt seL4\_CapInitThreadASIDPool}$     | initial thread's ASID pool (see Chapter 7)         |
| seL4_CapIOPort                          | global I/O port cap, null cap if unsupported (see  |
|   | Section 8.2.2)                                     |
| seL4_CapIOSpace                         | global I/O space cap, null cap if unsupported (see |
|   | Section 8.2.3)                                     |
| $\mathtt{seL4\_CapBootInfoFrame}$       | BootInfo frame (see Section 9.2)                   |
| $\mathtt{seL4\_CapInitThreadIPCBuffer}$ | initial thread's IPC buffer (see Section 4.1)      |
| $\mathtt{seL4\_CapDomain}$              | domain cap (see Section 6.3)                       |

# 9.2 BootInfo Frame

CNode slots with CPTR seL4\_NumInitialCaps (defined in the seL4 userland library) and above are filled dynamically during bootstrapping. Their exact contents depend on the userland image size, platform configuration (devices) etc. In order to tell the initial thread which capabilities are stored where in its CNode, the kernel provides a BootInfo Frame which is mapped into the initial thread's address space. The mapped address is chosen by the kernel and given to the initial thread via a CPU register. On ARM this register is r0, on IA32 it is ebx and on x86-64 rdi

The BootInfo Frame contains the C struct described in Table 9.2. It is defined in the seL4 userland library. Besides talking about capabilities, it also informs the initial thread about the current platform's configuration.

The type seL4\_SlotRegion is a C struct which contains start and end slot CPTRs. It denotes a region of slots in the initial thread's CNode, starting with CPTR start and with end being the CPTR of the first slot after the region ends, i.e. end - 1 points to the last slot of the region.

Table 9.2: BootInfo struct.

| Field Type                     | Field Name                      | Description                      |
|--------------------------------|---------------------------------|----------------------------------|
| seL4_Word                      | extraLen                        | length of additional bootinfo    |
|                                |                                 | information in bytes             |
| $\mathtt{seL4}\_\mathtt{Word}$ | nodeID                          | node ID                          |
| $\mathtt{seL4}\_\mathtt{Word}$ | ${\tt numNodes}$                | number of nodes                  |
| $\mathtt{seL4}\_\mathtt{Word}$ | numIOPTLevels                   | number of $I/O$ page-table lev-  |
|                                |                                 | els (-1 if CONFIG_IOMMU          |
|                                |                                 | unset)                           |
| $seL4\_IPCBuffer*$             | ipcBuffer                       | pointer to the initial thread's  |
|                                |                                 | IPC buffer                       |
| $\mathtt{seL4\_SlotRegion}$    | empty                           | empty slots (null caps)          |
| $\mathtt{seL4\_SlotRegion}$    | ${\tt sharedFrames}$            | reserved                         |
| $\mathtt{seL4\_SlotRegion}$    | ${\tt userImageFrames}$         | frames containing the user-      |
|                                |                                 | land image                       |
| $\mathtt{seL4\_SlotRegion}$    | ${\tt userImagePaging}$         | userland-image paging struc-     |
|                                |                                 | ture caps                        |
| $\mathtt{seL4\_SlotRegion}$    | ioSpaceCaps                     | I/O space capabilities for       |
|                                |                                 | ARM SMMU                         |
| $\mathtt{seL4\_SlotRegion}$    | extraBIPages                    | frames backing additional        |
|                                |                                 | bootinfo information             |
| $\mathtt{seL4\_UntypedDesc[]}$ | ${\tt untypedList}$             | array of information about       |
|                                |                                 | each untyped                     |
| $\mathtt{seL4\_Uint8}$         | ${\tt initThreadCNodeSizeBits}$ | CNode size $(2^n \text{ slots})$ |
| $\mathtt{seL4}\_\mathtt{Word}$ | ${\tt initThreadDomain}$        | domain of the initial thread     |
|                                |                                 | (see Section 6.3)                |
| seL4_SlotRegion                | untyped                         | untyped-memory capabilities      |

Depending on the architecture and platform there might be additional pieces of boot information. If extraLen is greater then zero then 4K after the start of bootinfo is a region of extraLen bytes containing additional bootinfo structures. Each chunk starts with a seL4\_BootInfoHeader, described in Table 9.3, that describes what the chunk is and how long it is, where the length includes the header. The length can be used to skip over chunks that you do not understand. The only generally defined chunk type is SEL4\_BOOTINFO\_HEADER\_PADDING and describes an empty chunk that has no data, any other types are platform or architecture specific. The extraBIPages slot region gives the frames capabilities for the pages that make up the additional boot info region.

Table 9.3: BootInfoHeader struct.

| Field Type                                | Field Name | Description                                     |
|---|------------|---|
| seL4_Word                                 | id         | Identifier indicating the contents of the chunk |
| $\mathtt{seL4}_{	extsf{L}}\mathtt{Uint8}$ | len        | Length in bytes of the chunk                    |

The capabilities in userImageFrames are ordered such that the first capability references the first frame of the userland image and so on. The capabilities in userImagePaging are ordered in descending order of paging structure size. Within a given paging structure size, capabilities are ordered by the virtual address at which the corresponding objects are mapped into the initial thread's address space.

It is up to userland to infer the virtual address of frames referenced by the capabilities in userImageFrames and the virtual address and types of paging structures referenced by the capabilities in userImagePaging. Userland typically has a way of finding out to which virtual addresses its code and data is mapped (e.g. in GCC, with the standard linker script, the symbols \_\_executable\_start and \_end are available). Additionally, the initial thread can assume that its address space is virtually contiguous, and is made up of the smallest frames available on the architecture. It's also assumed that the initial thread knows which paging structures are available on the architecture it's running on. This, along with knowledge of how capabilities in userImageFrames and userImagePaging are ordered, is sufficient information for userland to infer the virtual address of each frame capability, and the virtual address and type of each paging structure capability.

Untyped memory is given in no particular order. The array entry untypedList[i] stores the untyped-memory information of the i-th untyped cap of the slot region untyped. Therefore, the array length is at least untyped.end - untyped.start. The actual length is hardcoded in the kernel and irrelevant to the reader of the array. The untyped memory information is stored in a seL4\_UntypedDesc struct, described in Table 9.4, and details the address, size and kind of the memory backing the untyped. This allows userland to infer physical memory addresses of retyped frames and use them to initiate DMA transfers when no IOMMU is available. The kernel makes no guarantees about certain sizes of untyped memory being available.

If the platform has an seL4-supported IOMMU, numIOPTLevels contains the number of IOMMU-page-table levels. This information is needed by userland when constructing an IOMMU address space (IOSpace). If there is no IOMMU support, numIOPTLevels is 0.

Field Type Field Name Description physical base address of the untyped object  $seL4\_Word$ paddr seL4\_Uint8 padding1 manual padding so final struct is a multiple of the word size manual padding so final struct is a multiple of the word size  $seL4_Uint8$ padding2 size  $(2^n \text{ bytes})$  of the untyped object seL4\_Uint8 sizeBits is this untyped a device or not (see Section 2.4)  $seL4_Uint8$ isDevice

Table 9.4: seL4\_UntypedDesc struct

On ARM if the platform has any available SMMU units the capabilities for them will be described by the <code>ioSpaceCaps</code> slot region. The mapping of a capability from this region to a specific SMMU is platform specific.

# 9.3 Boot Command-line Arguments

On IA-32, seL4 accepts boot command-line arguments which are passed to the kernel via a multiboot-compliant bootloader (e.g. GRUB, syslinux). Multiple arguments are separated from each other by whitespace. Two forms of arguments are accepted: (1) key-value arguments of the form "key=value" and (2) single keys of the form "key". The value field of the key-value form may be a string, a decimal integer, a hexadecimal integer beginning with "0x", or an integer list where list elements are separated by commas. Keys and values can't have any whitespace in them and there can be no whitespace before or after an "=" or a comma either. Arguments are listed in Table 9.5 along with their default values (if left unspecified).

**Table 9.5:** IA-32 boot command-line arguments.

| Key           | Value   | Default   |
|---------------|---|---|
| console_port  | I/O-port base of the serial port<br>that the kernel prints to (if com-<br>piled in debug mode)            | 0x3f8   |
| debug_port    | I/O-port base of the serial port<br>that is used for kernel de-<br>bugging (if compiled in debug<br>mode) | 0x3f8   |
| disable_iommu | none  | The IOMMU is enabled by default on VT-d-capable platforms |

# Chapter 10

# seL4 API Reference

# 10.1 Error Codes

Invoking a capability with invalid parameters will result in an error. seL4 system calls return an error code in the message tag and a short error description in the message registers to aid the programmer in determining the cause of errors.

# 10.1.1 Invalid Argument

A non-capability argument is invalid.

| Field        | Meaning                 |
|--------------|-------------------------|
| Label        | seL4_InvalidArgument    |
| IPCBuffer[0] | Invalid argument number |

# 10.1.2 Invalid Capability

A capability argument is invalid.

| Field                   | Meaning                            |
|-------------------------|------------------------------------|
| Label                   | seL4_InvalidCapability             |
| <pre>IPCBuffer[0]</pre> | Invalid capability argument number |

# 10.1.3 Illegal Operation

The requested operation is not permitted.

| Field | Meaning                           |  |
|-------|-----------------------------------|--|
| Label | $\mathtt{seL4\_Illegal0peration}$ |  |

# 10.1.4 Range Error

An argument is out of the allowed range.

| Field                           | Meaning   |
|---------------------------------|---|
| Label IPCBuffer[0] IPCBuffer[1] | seL4_RangeError<br>Minimum allowed value<br>Maximum allowed value |

# 10.1.5 Alignment Error

A supplied argument does not meet the alignment requirements.

| Field | Meaning             |
|-------|---------------------|
| Label | seL4_AlignmentError |

# 10.1.6 Failed Lookup

A capability could not be looked up.

| Field                   | Meaning   |  |
|-------------------------|---|--|
| Label                   | seL4_FailedLookup   |  |
| <pre>IPCBuffer[0]</pre> | 1 if the lookup failed for a source capability, 0 otherwise |  |
| <pre>IPCBuffer[1]</pre> | Type of lookup failure                                      |  |
| <pre>IPCBuffer[2]</pre> | Lookup failure description as described in Section 3.4      |  |

# 10.1.7 Delete First

A destination slot specified in the syscall arguments is occupied.

| Field | Meaning          |
|-------|------------------|
| Label | seL4_DeleteFirst |

# 10.1.8 Revoke First

The object currently has other objects derived from it and the requested invocation cannot be performed until either these objects are deleted or the revoke invocation is performed on the capability.

| Field | Meaning          |  |
|-------|------------------|--|
| Label | seL4_RevokeFirst |  |

# 10.1.9 Not Enough Memory

The Untyped Memory object does not have enough unallocated space to complete the seL4\_Untyped\_Retype() request.

| Field                 | Meaning  |  |
|-----------------------|--|--|
| Label<br>IPCBuffer[0] | seL4_NotEnoughMemory Amount of memory available in bytes |  |

# 10.2 System Calls

# 10.2.1 General System Calls

# 10.2.1.1 Send

LIBSEL4\_INLINE\_FUNC void seL4\_Send

Send to a capability.

| Type                   | Name            | Description                             |
|------------------------|-----------------|---|
| seL4_CPtr              | dest            | The capability to be invoked.           |
| $seL4\_MessageInfo\_t$ | ${\tt msgInfo}$ | The message info structure for the IPC. |

Return value: This method does not return anything.

Description: See Section 2.2

### 10.2.1.2 Recv

LIBSEL4\_INLINE\_FUNC seL4\_MessageInfo\_t seL4\_Recv

Block until a message is received on an endpoint.

| Type           | Name   | Description  |
|----------------|--------|--|
| seL4_CPtr      | src    | The capability to be invoked.                            |
| $seL4\_Word *$ | sender | The address to write sender information to. The          |
|                |        | sender information is the badge of the endpoint capa-    |
|                |        | bility that was invoked by the sender, or the notifica-  |
|                |        | tion word of the notification object that was signalled. |
|                |        | This parameter is ignored if NULL.                       |

Return value: A seL4\_MessageInfo\_t structure as described in Section 4.1

Description: See Section 2.2

# 10.2.1.3 Call

LIBSEL4\_INLINE\_FUNC seL4\_MessageInfo\_t seL4\_Call

Call a capability.

| Type                       | Name            | Description                             |
|----------------------------|-----------------|---|
| $seL4\_CPtr$               | dest            | The capability to be invoked.           |
| $\tt seL4\_MessageInfo\_t$ | ${\tt msgInfo}$ | The message info structure for the IPC. |

Return value: A seL4\_MessageInfo\_t structure as described in Section 4.1

Description: See Section 2.2

# 10.2.1.4 Reply

LIBSEL4\_INLINE\_FUNC void seL4\_Reply

Perform a send to a one-off reply capability stored when the thread was last called.

| Type                   | Name    | Description                            |
|------------------------|---------|--|
| $seL4\_MessageInfo\_t$ | msgInfo | The messageinfo structure for the IPC. |

Return value: This method does not return anything.

Description: See Section 2.2

# 10.2.1.5 Polling Send

LIBSEL4\_INLINE\_FUNC void seL4\_NBSend

Perform a polling send to a capability.

| Type               | Name    | Description   |
|--------------------|---------|---|
| seL4_CPtr          | dest    | The capability to be invoked.  The messageinfo structure for the IPC. |
| seL4_MessageInfo_t | msglnio | The messageinfo structure for the IPC.                                |

Return value: This method does not return anything.

Description: See Section 2.2

# 10.2.1.6 Reply Recv

# LIBSEL4\_INLINE\_FUNC seL4\_MessageInfo\_t seL4\_ReplyRecv

Perform a reply followed by a receive in one system call.

| Type   | Name                      | Description  |
|--|---------------------------|--|
| seL4_CPtr<br>seL4_MessageInfo_t<br>seL4_Word * | dest<br>msgInfo<br>sender | The capability to be invoked. The messageinfo structure for the IPC. The address to write sender information to. The sender information is the badge of the endpoint capability that was invoked by the sender, or the notification word of the notification object that was signalled. This parameter is ignored if NULL. |

Return value: A seL4\_MessageInfo\_t structure as described in Section 4.1

 $Description: \ {\bf See \ Section} \ 2.2$ 

### 10.2.1.7 NBRecv

# LIBSEL4\_INLINE\_FUNC seL4\_MessageInfo\_t seL4\_NBRecv

Receive a message from an endpoint but do not block in the case that no messages are pending.

| Type           | Name   | Description  |
|----------------|--------|--|
| seL4_CPtr      | src    | The capability to be invoked.                            |
| $seL4\_Word *$ | sender | The address to write sender information to. The          |
|                |        | sender information is the badge of the endpoint capa-    |
|                |        | bility that was invoked by the sender, or the notifica-  |
|                |        | tion word of the notification object that was signalled. |
|                |        | This parameter is ignored if NULL.                       |

Return value: A seL4\_MessageInfo\_t structure as described in Section 4.1

Description: See Section 2.2

# 10.2.1.8 Yield

### LIBSEL4\_INLINE\_FUNC void seL4\_Yield

Donate the remaining timeslice to a thread of the same priority.

| Type | Name | Description |
|------|------|-------------|
| void |      |             |

Return value: This method does not return anything.

Description: See Section 2.2

# 10.2.1.9 Signal

# LIBSEL4\_INLINE\_FUNC void seL4\_Signal

Signal a notification.

| Type      | Name | Description                   |
|-----------|------|-------------------------------|
| seL4_CPtr | dest | The capability to be invoked. |

Return value: This method does not return anything.

Description: This is not a proper system call known by the kernel. Rather, it is a convenience wrapper which calls seL4\_Send(). It is useful for signalling a notification.

See the description of seL4\_Send() in Section 2.2.

### 10.2.1.10 Wait

#### LIBSEL4\_INLINE\_FUNC void seL4\_Wait

Perform a receive on a notification object.

| Type                  | Name   | Description   |
|-----------------------|--------|---|
| $\mathtt{seL4\_CPtr}$ | src    | The capability to be invoked.   |
| seL4_Word *           | sender | The address to write sender information to. The sender information is the badge of the endpoint capability that was invoked by the sender, or the notification word of the notification object that was signalled. This parameter is ignored if NULL. |

Return value: This method does not return anything.

Description: This is not a proper system call known by the kernel. Rather, it is a convenience wrapper which calls seL4\_Recv().

See the description of seL4\_Recv() in Section 2.2.

# 10.2.1.11 Poll

# LIBSEL4\_INLINE\_FUNC seL4\_MessageInfo\_t seL4\_Poll

Perform a non-blocking recy on a notification object.

| Type        | Name   | Description   |
|-------------|--------|---|
| seL4_CPtr   | src    | The capability to be invoked.   |
| seL4_Word * | sender | The address to write sender information to. The sender information is the badge of the endpoint capability that was invoked by the sender, or the notification word of the notification object that was signalled. This parameter is ignored if NULL. |

Return value: A seL4\_MessageInfo\_t structure as described in Section 4.1

Description: This is not a proper system call known by the kernel. Rather, it is a convenience wrapper which calls seL4\_NBRecv(). It is useful for doing a non-blocking wait on a notification.

See the description of seL4\_NBRecv() in Section 2.2.

# 10.2.2 Debugging System Calls

This section documents debugging system calls available when the kernel is build with the DEBUG\_BUILD configuration. For any system calls that rely on a kernel serial driver, PRINTING must also be enabled.

#### 10.2.2.1 Put Char

LIBSEL4\_INLINE\_FUNC void seL4\_DebugPutChar

Output a single char through the kernel.

| Type | Name | Description              |
|------|------|--------------------------|
| char | С    | The character to output. |

Return value: This method does not return anything.

Description: Use the kernel serial driver to output a single character. This is useful for debugging when a user level serial driver is not available.

# 10.2.2.2 Dump scheduler

LIBSEL4\_INLINE\_FUNC void seL4\_DebugDumpScheduler

Output the contents of the kernel scheduler.

| Type | Name | Description |
|------|------|-------------|
| void |      |             |

Return value: This method does not return anything.

Description: Dump the state of the all TCB objects to kernel serial output. This system call will output a table containing:

- Address: the address of the TCB object for that thread,
- Name: the name of the thread (if set),
- IP: the contents of the instruction pointer the thread is at,
- Priority: the priority of that thread,
- State: the state of the thread.

### 10.2.2.3 Halt

LIBSEL4\_INLINE\_FUNC void seL4\_DebugHalt

Halt the system.

| Type | Name | Description |
|------|------|-------------|
| void |      |             |

Return value: This method does not return anything.

Description: This debugging system call will cause the kernel immediately cease responding to system calls. The kernel will switch permanently to the idle thread with interrupts disabled. Depending on the platform, the kernel may switch the hardware into a low-power state.

### 10.2.2.4 Snapshot

LIBSEL4\_INLINE\_FUNC void seL4\_DebugSnapshot

Output a capDL dump of the current kernel state.

| $\mathbf{Type}$ | Name | Description |
|-----------------|------|-------------|
| void            |      |             |

Return value: This method does not return anything.

Description: This debugging system call will output all of the capabilities in the current kernel using capDL.

# **10.2.2.5** Cap Identify

LIBSEL4\_INLINE\_FUNC seL4\_Uint32 seL4\_DebugCapIdentify

Identify the type of a capability in the current cspace.

| Type      | Name | Description                              |
|-----------|------|--|
| seL4_CPtr | cap  | A capability slot in the current cspace. |

Return value: The type of capability passed in.

Description: This debugging system call returns the type of capability in a capability slot in the current cspace. The type returned is not a libsel4 type, but refers to an internal seL4 type. This can be looked up in a built kernel by looking for the (generated) enum cap\_tag, type cap\_tag\_t.

### 10.2.2.6 Name Thread

#### LIBSEL4\_INLINE\_FUNC void seL4\_DebugNameThread

Name a thread.

| Type         | Name | Description  |
|--------------|------|--|
| seL4_CPtr    | tcb  | A capability to the tcb object for the thread to name. |
| const char * | name | The name for the thread.                               |

Return value: This method does not return anything.

Description: Name a thread. This name will then be output by the kernel in all debugging output. Note that the max name length that can be passed to this function is limited by the number of chars that will fit in an IPC message (seL4\_MsgMaxLength multiplied by the amount of chars that fit in a word). However the name is also truncated in order to fit into a TCB object. For some platforms you may need to increase seL4\_TCBBits by 1 in a debug build in order to fit a long enough name.

#### 10.2.2.7 Run

# LIBSEL4\_INLINE\_FUNC void seL4\_DebugRun

Run a user level function in kernel mode.

| Type                              | Name | Description   |
|-----------------------------------|------|---|
| <pre>void(*)(void *) void *</pre> |      | The address in userspace of the function to run. A single argument to pass to the function. |

Return value: This method does not return anything.

Description: This extremely dangerous function is for running benchmarking and debugging code that needs to be executed in kernel mode from userlevel. It should never be used in a release kernel. This works because the kernel can access all user mappings of device memory, and does not switch page directories on kernel entry.

Unlike the other system calls in this section, seL4\_DebugRun does not depend on the DEBUG\_BUILD configuration option, but its own config variable DANGEROUS\_CODE\_INJECTION.

# 10.2.3 Benchmarking System Calls

This section documents system calls available when the kernel is configured with benchmarking enabled. There are several different benchmarking modes which can be configured when building the kernel:

- 1. BENCHMARK\_TRACEPOINTS: Enable using tracepoints in the kernel and timing code.
- 2. BENCHMARK\_TRACK\_KERNEL\_ENTRIES: Keep track of information on kernel entries.
- 3. BENCHMARK\_TRACK\_UTILISATION: Allow users to get CPU timing info for the system, threads and/or idle thread.

# 10.2.3.1 Reset Log

LIBSEL4\_INLINE\_FUNC seL4\_Error seL4\_BenchmarkResetLog

Reset benchmark logging.

| Type | Name | Description |
|------|------|-------------|
| void |      |             |

Return value: A seL4\_Error error if the user-level log buffer has not been set by the user (BENCHMARK\_TRACEPOINTS/BENCHMARK\_TRACK\_KERNEL\_ENTRIES).

Description: The behaviour of this system call depends on benchmarking mode in action while invoking this system call:

- 1. BENCHMARK\_TRACEPOINTS: resets the log index to 0,
- 2. BENCHMARK\_TRACK\_KERNEL\_ENTRIES: as above,
- 3. BENCHMARK\_TRACK\_UTILISATION: resets benchmark and current thread start time (to the time of invoking this syscall), resets idle thread utilisation to 0, and starts tracking utilisation.

# 10.2.3.2 Finalize Log

LIBSEL4\_INLINE\_FUNC seL4\_Word seL4\_BenchmarkFinalizeLog

Stop benchmark logging.

| Type | Name | Description |
|------|------|-------------|
| void |      |             |

Return value: The index of the final entry in the log buffer (if BENCHMARK\_TRACE-POINTS/BENCHMARK\_TRACK\_KERNEL\_ENTRIES are enabled).

Description: The behaviour of this system call depends on benchmarking mode in action while invoking this system call:

- 1. BENCHMARK\_TRACEPOINTS: Sets the final log buffer index to the current index,
- 2. BENCHMARK\_TRACK\_KERNEL\_ENTRIES: as above,
- 3. BENCHMARK\_TRACK\_UTILISATION: sets benchmark end time to current time, stops tracking utilisation.

## 10.2.3.3 Set Log Buffer

LIBSEL4\_INLINE\_FUNC seL4\_Error seL4\_BenchmarkSetLogBuffer

Set log buffer.

| Type      | Name       | Description  |
|-----------|------------|--|
| seL4_Word | frame_cptr | A capability pointer to a user allocated frame of seL4_LargePage size. |

Return value: A seL4\_IllegalOperation error if frame\_cptr is not valid and couldn't set the buffer.

Description: Provide a large frame object for the kernel to use as a log-buffer. The object must not be device memory, and must be seL4\_LargePageBits in size.

# 10.2.3.4 Null Syscall

## LIBSEL4\_INLINE\_FUNC void seL4\_BenchmarkNullSyscall

Null system call that enters and exits the kernel immediately, for timing kernel traps in microbenchmarks.

| Type | Name | Description |
|------|------|-------------|
| void |      |             |

Return value: This method does not return anything.

Description: Used to time kernel traps (in and out).

#### 10.2.3.5 Flush Caches

#### LIBSEL4\_INLINE\_FUNC void seL4\_BenchmarkFlushCaches

Flush hardware caches.

| Type | Name | Description |  |  |
|------|------|-------------|--|--|
| void |      |             |  |  |

Return value: This method does not return anything.

Description: Flush all possible hardware caches for this platform.

### 10.2.3.6 Get Thread Utilisation

### LIBSEL4\_INLINE\_FUNC void seL4\_BenchmarkGetThreadUtilisation

Get utilisation timing information.

| Type      | Name     | Description   |
|-----------|----------|---|
| seL4_Word | tcb_cptr | TCB cap pointer to a thread to get CPU utilisation for. |

Return value: This method does not return anything.

Description: Get timing information for the system, requested thread and idle thread. Such information is written into the caller's IPC buffer; see the definition of benchmark\_track\_util\_ipc\_index enum for more details on the data/format returned on the IPC buffer.

# 10.2.3.7 Reset Thread Utilisation

# LIBSEL4\_INLINE\_FUNC void seL4\_BenchmarkResetThreadUtilisation

Reset utilisation timing for a specific thread.

| Type      | Name     | Description   |
|-----------|----------|---|
| seL4_Word | tcb_cptr | TCB cap pointer to a thread to get CPU utilisation for. |

Return value: This method does not return anything.

Description: Reset the kernel's timing information data (start time and utilisation) for a specific thread.

# 10.2.4 X86 System Calls

#### 10.2.4.1 VMEnter

LIBSEL4\_INLINE\_FUNC seL4\_Word seL4\_VMEnter

Change current thread to execute from its bound VCPU.

| Type        | Name   | Description   |
|-------------|--------|---|
| seL4_Word * | sender | The address to write sender information to. If the syscall returns due to receiving a notification on the bound notification then the sender information is the badge of the notification capability that was invoked. This parameter is ignored if NULL. |

Return value: SEL4\_VMENTER\_RESULT\_NOTIF if a notification was received or SEL4\_-VMENTER\_RESULT\_FAULT if the guest mode execution faulted for any reason

Description: Changes the execution mode of the current thread from normal TCB execution, to guest execution using its bound VCPU. For details on VCPUs and execution modes see Section 6.4.

Invoking seL4\_VMEnter is similar to replying to a fault in that updates to the registers can be given in the message, but unlike a fault no message info (see Section 4.1) is sent as the registers are not optional and the number that must be sent is fixed. The mapping of hardware register to message register is

- SEL4\_VMENTER\_CALL\_EIP\_MR Address to start executing instructions at in the guest mode
- SEL4\_VMENTER\_CALL\_CONTROL\_PPC\_MR New value for the Primary Processor Based VM Execution Controls
- SEL4\_VMENTER\_CALL\_CONTROL\_ENTRY\_MR New value for the VM Entry Controls

On return these same three message registers will be filled with the values at the point that the privlidged mode ceased executing. If this function returns with SEL4\_-VMENTER\_RESULT\_FAULT then the following additional message registers will be filled out

- SEL4\_VMENTER\_FAULT\_REASON\_MR
- SEL4\_VMENTER\_FAULT\_QUALIFICATION\_MR
- SEL4\_VMENTER\_FAULT\_INSTRUCTION\_LEN\_MR
- SEL4\_VMENTER\_FAULT\_GUEST\_PHYSICAL\_MR
- SEL4\_VMENTER\_FAULT\_RFLAGS\_MR
- SEL4\_VMENTER\_FAULT\_GUEST\_INT\_MR

- SEL4\_VMENTER\_FAULT\_CR3\_MR
- SEL4\_VMENTER\_FAULT\_EAX
- SEL4\_VMENTER\_FAULT\_EBX
- SEL4\_VMENTER\_FAULT\_ECX
- SEL4\_VMENTER\_FAULT\_EDX
- SEL4\_VMENTER\_FAULT\_ESI
- SEL4\_VMENTER\_FAULT\_EDI
- SEL4\_VMENTER\_FAULT\_EBP

# 10.3 Architecture-Independent Object Methods

# 10.3.1 CNode - Cancel Badged Sends

static inline int seL4\_CNode\_CancelBadgedSends

The cancel badged sends method is intend to allow for the reuse of badges by an authority. When used with a badged endpoint capability it will cancel any outstanding send operations for that endpoint and badge. This operation has no effect on un-badged or other objects.

| Type                            | Name     | Description   |
|---------------------------------|----------|---|
| seL4_CNode                      | _service | CPTR to the CNode at the root of the CSpace where the capability will be found. Must be at a depth of 32. |
| $\mathtt{seL4}_{	extsf{L}}Word$ | index    | CPTR to the capability. Resolved from the root of the _service parameter.                                 |
| seL4_Uint8                      | depth    | Number of bits of index to resolve to find the capability being operated on.                              |

Return value: A return value of 0 indicates success. A non-zero value indicates that an error occurred. See Section 10.1 for a description of the message register and tag contents upon error.

# 10.3.2 CNode - Copy

static inline int seL4\_CNode\_Copy

Copy a capability, setting its access rights whilst doing so

| Type             | Name  | Description   |
|------------------|---|---|
| seL4_CNode       | _service                                    | CPTR to the CNode that forms the root of<br>the destination CSpace. Must be at a depth<br>of 32.      |
| seL4_Word        | $\mathtt{dest\_index}$                      | CPTR to the destination slot. Resolved from the root of the destination CSpace.                       |
| seL4_Uint8       | $\mathtt{dest}_{\mathtt{\_}}\mathtt{depth}$ | Number of bits of dest_index to resolve to find the destination slot.                                 |
| seL4_CNode       | src_root                                    | CPTR to the CNode that forms the root of the source CSpace. Must be at a depth of 32.                 |
| seL4_Word        | $\mathtt{src}_{	ext{-index}}$               | CPTR to the source slot. Resolved from the root of the source CSpace.                                 |
| seL4_Uint8       | $\mathtt{src}_{	extsf{-}depth}$             | Number of bits of src_index to resolve to find the source slot.                                       |
| seL4_CapRights_t | rights                                      | The rights inherited by the new capability. Possible values for this type are given in Section 3.1.4. |

Return value: A return value of 0 indicates success. A non-zero value indicates that an error occurred. See Section 10.1 for a description of the message register and tag contents upon error.

# 10.3.3 CNode - Delete

static inline int seL4\_CNode\_Delete

Delete a capability

| Type                   | Name     | Description   |
|------------------------|----------|---|
| $\mathtt{seL4\_CNode}$ | _service | CPTR to the CNode at the root of the CSpace where the capability will be found. Must be at a depth of 32. |
| seL4_Word              | index    | CPTR to the capability. Resolved from the root of the _service parameter.                                 |
| seL4_Uint8             | depth    | Number of bits of index to resolve to find the capability being operated on.                              |

 $Return\ value$ : A return value of 0 indicates success. A non-zero value indicates that an error occurred. See Section 10.1 for a description of the message register and tag contents upon error.

 $Description: \ {\bf See \ Section \ 3.1.2.}$ 

# 10.3.4 CNode - Mint

static inline int seL4\_CNode\_Mint

Copy a capability, setting its access rights and badge whilst doing so

| Type                       | Name                                      | Description   |
|----------------------------|---|---|
| seL4_CNode                 | _service                                  | CPTR to the CNode that forms the root of<br>the destination CSpace. Must be at a depth<br>of 32.      |
| seL4_Word                  | $\mathtt{dest\_index}$                    | CPTR to the destination slot. Resolved from the root of the destination CSpace.                       |
| seL4_Uint8                 | ${\tt dest\_depth}$                       | Number of bits of dest_index to resolve to find the destination slot.                                 |
| seL4_CNode                 | src_root                                  | CPTR to the CNode that forms the root of the source CSpace. Must be at a depth of 32.                 |
| seL4_Word                  | $\mathtt{src\_index}$                     | CPTR to the source slot. Resolved from the root of the source CSpace.                                 |
| seL4_Uint8                 | $\mathtt{src}_{\mathtt{-}}\mathtt{depth}$ | Number of bits of src_index to resolve to find the source slot.                                       |
| ${\tt seL4\_CapRights\_t}$ | rights                                    | The rights inherited by the new capability. Possible values for this type are given in Section 3.1.4. |
| seL4_Word                  | badge                                     | Badge or guard to be applied to the new capability. For badges the high 4 bits are ignored.           |

 $Return\ value$ : A return value of 0 indicates success. A non-zero value indicates that an error occurred. See Section 10.1 for a description of the message register and tag contents upon error.

# 10.3.5 CNode - Move

static inline int seL4\_CNode\_Move

Move a capability

| Type                           | Name                   | Description   |
|--------------------------------|------------------------|---|
| $\mathtt{seL4\_CNode}$         | _service               | CPTR to the CNode that forms the root of the        |
|                                |                        | destination CSpace. Must be at a depth of 32.       |
| $\mathtt{seL4}\_\mathtt{Word}$ | ${\tt dest\_index}$    | CPTR to the destination slot. Resolved from the     |
|                                |                        | root of the destination CSpace.                     |
| $seL4\_Uint8$                  | $\mathtt{dest\_depth}$ | Number of bits of dest_index to resolve to find the |
|                                |                        | destination slot.                                   |
| $seL4\_CNode$                  | $\mathtt{src\_root}$   | CPTR to the CNode that forms the root of the        |
|                                |                        | source CSpace. Must be at a depth of 32.            |
| $\mathtt{seL4}\_\mathtt{Word}$ | $\mathtt{src\_index}$  | CPTR to the source slot. Resolved from the root     |
|                                |                        | of the source CSpace.                               |
| $seL4\_Uint8$                  | $\mathtt{src\_depth}$  | Number of bits of src_index to resolve to find the  |
|                                |                        | source slot.  |

Return value: A return value of 0 indicates success. A non-zero value indicates that an error occurred. See Section 10.1 for a description of the message register and tag contents upon error.

# 10.3.6 CNode - Mutate

static inline int seL4\_CNode\_Mutate

Move a capability, setting its badge in the process

| Type                            | Name                                   | Description   |
|---------------------------------|--|---|
| $\mathtt{seL4\_CNode}$          | _service                               | CPTR to the CNode that forms the root of the        |
|                                 |  | destination CSpace. Must be at a depth of 32.       |
| $\mathtt{seL4}\_\mathtt{Word}$  | $\mathtt{dest\_index}$                 | CPTR to the destination slot. Resolved from the     |
|                                 |  | root of the destination CSpace.                     |
| $\mathtt{seL4\_Uint8}$          | $\mathtt{dest}\_\mathtt{depth}$        | Number of bits of dest_index to resolve to find the |
|                                 |  | destination slot.                                   |
| $\mathtt{seL4\_CNode}$          | src_root                               | CPTR to the CNode that forms the root of the        |
|                                 |  | source CSpace. Must be at a depth of 32.            |
| $\mathtt{seL4}_{	extsf{L}}Word$ | $\mathtt{src}_{	ext{-}}\mathtt{index}$ | CPTR to the source slot. Resolved from the root     |
|                                 |  | of the source CSpace.                               |
| $seL4\_Uint8$                   | $\mathtt{src\_depth}$                  | Number of bits of src_index to resolve to find the  |
|                                 |  | source slot.  |
| $\mathtt{seL4}\_\mathtt{Word}$  | badge                                  | Badge or guard to be applied to the new capability. |
|                                 |  | For badges the high 4 bits are ignored.             |

Return value: A return value of 0 indicates success. A non-zero value indicates that an error occurred. See Section 10.1 for a description of the message register and tag contents upon error.

# 10.3.7 CNode - Revoke

static inline int seL4\_CNode\_Revoke

Delete all child capabilities of a capability

| Type                   | Name     | Description   |
|------------------------|----------|---|
| $\mathtt{seL4\_CNode}$ | _service | CPTR to the CNode at the root of the CSpace where the capability will be found. Must be at a depth of 32. |
| seL4_Word              | index    | CPTR to the capability. Resolved from the root of the _service parameter.                                 |
| seL4_Uint8             | depth    | Number of bits of index to resolve to find the capability being operated on.                              |

 $Return\ value$ : A return value of 0 indicates success. A non-zero value indicates that an error occurred. See Section 10.1 for a description of the message register and tag contents upon error.

 $Description: \ {\bf See \ Section \ 3.1.2.}$ 

# 10.3.8 CNode - Rotate

#### static inline int seL4\_CNode\_Rotate

Given 3 capability slots - a destination, pivot and source - move the capability in the pivot slot to the destination slot and the capability in the source slot to the pivot slot

| Type                                      | Name                                   | Description  |
|---|--|--|
| ${\tt seL4\_CNode}$                       | _service                               | CPTR to the CNode at the root of the CSpace        |
|   |  | where the destination slot will be found. Must be  |
|   |  | at a depth of 32.                                  |
| $\mathtt{seL4}\_\mathtt{Word}$            | $\mathtt{dest\_index}$                 | CPTR to the destination slot. Resolved relative    |
|   |  | to _service. Must be empty unless it refers to the |
|   |  | same slot as the source slot.                      |
| $\mathtt{seL4}_{	extsf{L}}\mathtt{Uint8}$ | $\mathtt{dest}\_\mathtt{depth}$        | Depth to resolve dest_index to.                    |
| $\mathtt{seL4}\_\mathtt{Word}$            | $\mathtt{dest\_badge}$                 | The new capdata for the capability that ends up    |
|   |  | in the destination slot.                           |
| $\mathtt{seL4\_CNode}$                    | ${	t pivot\_root}$                     | CPTR to the CNode at the root of the CSpace        |
|   |  | where the pivot slot will be found. Must be at a   |
|   |  | depth of 32.                                       |
| $\mathtt{seL4}_{	extsf{L}}Word$           | $\mathtt{pivot\_index}$                | CPTR to the pivot slot. Resolved relative to       |
|   |  | pivot_root. The resolved slot must not refer to    |
|   |  | the source or destination slots.                   |
| seL4_Uint8                                | $pivot\_depth$                         | Depth to resolve pivot index to.                   |
| $\mathtt{seL4}_{	extsf{L}}Word$           | $pivot\_badge$                         | The new capdata for the capability that ends up    |
|   |  | in the pivot slot.                                 |
| $\mathtt{seL4\_CNode}$                    | src_root                               | CPTR to the CNode at the root of the CSpace        |
|   |  | where the source slot will be found. Must be at a  |
|   |  | depth of 32.                                       |
| $\mathtt{seL4}_{	extsf{L}}Word$           | $\mathtt{src}_{	ext{-}}\mathtt{index}$ | CPTR to the source slot. Resolved relative to      |
|   |  | src_root.  |
| $\mathtt{seL4\_Uint8}$                    | $\mathtt{src}_{	extsf{-}depth}$        | Depth to resolve src_index to.                     |

Return value: A return value of 0 indicates success. A non-zero value indicates that an error occurred. See Section 10.1 for a description of the message register and tag contents upon error.

# 10.3.9 CNode - Save Caller

static inline int seL4\_CNode\_SaveCaller

Save the reply capability from the last time the thread was called in the given CSpace so that it can be invoked later

| Type                           | Name     | Description  |
|--------------------------------|----------|--|
| seL4_CNode                     | _service | CPTR to the CNode at the root of the CSpace where the capability is to be saved. Must be at a depth of 32. |
| $\mathtt{seL4}\_\mathtt{Word}$ | index    | CPTR to the slot in which to save the capability. Resolved from the root of the _service parameter.        |
| seL4_Uint8                     | depth    | Number of bits of index to resolve to find the slot being targeted.  |

Return value: A return value of 0 indicates success. A non-zero value indicates that an error occurred. See Section 10.1 for a description of the message register and tag contents upon error.

Description: See Section 3.1.2.

## 10.3.10 Domain Set - Set

static inline int seL4\_DomainSet\_Set

Change the domain of a thread.

| Type                         | Name               | Description   |
|------------------------------|--------------------|---|
| seL4_DomainSet<br>seL4_Uint8 | _service<br>domain | Capability allowing domain configuration.  The thread's new domain. |
| seL4_TCB                     | thread             | Capability to the TCB which is being operated on.                   |

Return value: A return value of 0 indicates success. A non-zero value indicates that an error occurred. See Section 10.1 for a description of the message register and tag contents upon error.

Description: See Section 6.3.

# 10.3.11 IRQ Control - Get

static inline int seL4\_IRQControl\_Get

Create an IRQ handler capability

| Type                           | Name     | Description  |
|--------------------------------|----------|--|
| ${\tt seL4\_IRQControl}$       | _service | An IRQControl capability. This gives you the authority to make this call.                  |
| int                            | irq      | The IRQ that you want this capability to handle.   |
| $\mathtt{seL4\_CNode}$         | root     | CPTR to the CNode that forms the root of the destination CSpace. Must be at a depth of 32. |
| $\mathtt{seL4}\_\mathtt{Word}$ | index    | CPTR to the destination slot. Resolved from the root of the destination CSpace.            |
| seL4_Uint8                     | depth    | Number of bits of dest_index to resolve to find the destination slot.                      |

Return value: A return value of 0 indicates success. A non-zero value indicates that an error occurred. See Section 10.1 for a description of the message register and tag contents upon error.

Description: See Section 8.1.

# 10.3.12 IRQ Handler - Acknowledge

static inline int seL4\_IRQHandler\_Ack

Acknowledge the receipt of an interrupt and re-enable it

| Type                     | Name     | Description                 |
|--------------------------|----------|-----------------------------|
| ${\tt seL4\_IRQHandler}$ | _service | The IRQ handler capability. |

Return value: A return value of 0 indicates success. A non-zero value indicates that an error occurred. See Section 10.1 for a description of the message register and tag contents upon error.

# 10.3.13 IRQ Handler - Clear

static inline int seL4\_IRQHandler\_Clear

Clear the handler capability from the IRQ slot

| Type            | Name     | Description                 |
|-----------------|----------|-----------------------------|
| seL4_IRQHandler | _service | The IRQ handler capability. |

Return value: A return value of 0 indicates success. A non-zero value indicates that an error occurred. See Section 10.1 for a description of the message register and tag contents upon error.

Description: See Section 8.1.

# 10.3.14 IRQ Handler - Set Notification

static inline int seL4\_IRQHandler\_SetNotification

Set the notification which the kernel will signal on interrupts controlled by the supplied IRQ handler capability

| Type                         | Name                     | Description   |
|------------------------------|--------------------------|---|
| seL4_IRQHandler<br>seL4_CPtr | _service<br>notification | The IRQ handler capability.  The notification which the IRQs will signal. |

Return value: A return value of 0 indicates success. A non-zero value indicates that an error occurred. See Section 10.1 for a description of the message register and tag contents upon error.

# 10.3.15 TCB - Bind Notification

static inline int seL4\_TCB\_BindNotification

Binds a notification object to a TCB

| Type                 | Name         | Description                                   |
|----------------------|--------------|---|
| $\mathtt{seL4\_TCB}$ | _service     | Capability to the TCB which is being operated |
|                      |              | on.   |
| ${\tt seL4\_CPtr}$   | notification | Notification to bind.                         |

Return value: A return value of 0 indicates success. A non-zero value indicates that an error occurred. See Section 10.1 for a description of the message register and tag contents upon error.

Description: See Section 5.3

# 10.3.16 TCB - Configure Single Stepping

 $\verb|static| in line seL4_TCB_Configure Single Stepping_t seL4_TCB_Configure Single Stepping| \\$ 

Set or modify single stepping options for the target TCB. Subsequent calls to this function overwrite previous configuration. Depending on your processor architecture, this may or may not require the consumption of a hardware register.

| $\mathbf{Type}$ | Name             | Description  |
|-----------------|------------------|--|
| seL4_TCB        | _service         | Capability to the TCB which is being operated on.  |
| seL4_Uint16     | bp_num           | The API-ID of a target breakpoint. This ID will be a positive integer, with val-   |
|                 |                  | ues ranging from 0 to seL4_NumHWBreak-<br>points - 1.  |
| seL4_Word       | num_instructions | Number of instructions to step over before delivering a fault to the target thread's fault endpoint. Setting this to 0 disables single-stepping. |

Return value: A seL4\_TCB\_ConfigureSingleStepping\_t: Struct that contains 'seL4\_Error error', an seL4 API error value, 'seL4\_Bool bp\_was\_consumed', a boolean which indicates whether or not the bp\_num breakpoint ID that was passed to the function, was consumed in the setup of the single-stepping functionality: if this is true, the caller should not attempt to re-use bp\_num until it has disabled the single-stepping functionality via a subsequent call to seL4\_TCB\_ConfigureSingleStepping with an num\_instructions argument of 0.

Description: See Sections 6.2.5 and 6.2.4

# 10.3.17 TCB - Configure

static inline int seL4\_TCB\_Configure

Set the parameters of a TCB

| Type                           | Name             | Description  |
|--------------------------------|------------------|--|
| seL4_TCB                       | _service         | Capability to the TCB which is being operated on.  |
| seL4_Word                      | fault_ep         | CPTR to the endpoint which receives IPCs when this thread faults. This capability is in the CSpace of the thread being configured. |
| $\mathtt{seL4\_CNode}$         | $cspace\_root$   | The new CSpace root.   |
| seL4_Word                      | cspace_root_data | Optionally set the guard and guard size of<br>the new root CNode. If set to zero, this<br>parameter has no effect.                 |
| $\mathtt{seL4\_CNode}$         | $vspace\_root$   | The new VSpace root.   |
| $\mathtt{seL4}\_\mathtt{Word}$ | vspace_root_data | Has no effect on x86 or ARM processors.  |
| seL4_Word                      | buffer           | Location of the thread's IPC buffer. Must<br>be 512-byte aligned. The IPC buffer may<br>not cross a page boundary.                 |
| seL4_CPtr                      | bufferFrame      | Capability to a page containing the thread's IPC buffer.   |

 $Return\ value$ : A return value of 0 indicates success. A non-zero value indicates that an error occurred. See Section 10.1 for a description of the message register and tag contents upon error.

Description: See Section 6.1

# 10.3.18 TCB - Copy Registers

static inline int seL4\_TCB\_CopyRegisters

Copy the registers from one thread to another

| Type                 | Name                         | Description  |
|----------------------|------------------------------|--|
| seL4_TCB             | _service                     | Capability to the TCB which is being operated on. This is the destination TCB. |
| $\mathtt{seL4\_TCB}$ | source                       | Cap to the source TCB.   |
| seL4_Bool            | ${\tt suspend\_source}$      | The invocation should also suspend the source thread.                          |
| seL4_Bool            | $resume\_target$             | The invocation should also resume the destination thread.                      |
| seL4_Bool            | ${\tt transfer\_frame}$      | Frame registers should be transferred.   |
| $seL4\_Bool$         | transfer_integer             | Integer registers should be transferred.                                       |
| seL4_Uint8           | $\operatorname{arch\_flags}$ | Architecture dependent flags. These have no mearing on either x86 or ARM.      |

Return value: A return value of 0 indicates success. A non-zero value indicates that an error occurred. See Section 10.1 for a description of the message register and tag contents upon error.

Description: In the context of this function, frame registers are those that are read, modified or preserved by a system call and integer registers are those that are not. Refer to the seL4 userland library source for specifics. Section 6.1.2

# 10.3.19 TCB - Get Breakpoint

static inline seL4\_TCB\_GetBreakpoint\_t seL4\_TCB\_GetBreakpoint

Read a breakpoint or watchpoint's current configuration.

| Type                    | Name               | Description   |
|-------------------------|--------------------|---|
| seL4_TCB<br>seL4_Uint16 | _service<br>bp_num | Capability to the TCB which is being operated on. The API-ID of a target breakpoint. This ID will be a positive integer, with values ranging from 0 to seL4_NumHWBreakpoints - 1. |

Return value: A seL4\_TCB\_GetBreakpoint\_t: Struct that contains 'seL4\_Error error', an seL4 API error value, 'seL4\_Word vaddr', the virtual address at which the breakpoint will currently be triggered; 'seL4\_Word type', the type of operation which will currently trigger the breakpoint, whether instruction execution, or data access; 'seL4\_Word size', integer value for the span-size of the breakpoint. Usually a power of two (1, 2, 4, etc.); 'seL4\_Word rw', the access direction that will currently trigger the breakpoint, whether read, write, or both and 'seL4\_Bool is\_enabled', which indicates whether or not the breakpoint will currently be triggered if the match conditions are met.

# 10.3.20 TCB - Read Registers

static inline int seL4\_TCB\_ReadRegisters

Read a thread's registers into the first count fields of a given seL4\_UserContext

| Type                              | Name           | Description   |
|-----------------------------------|----------------|---|
| seL4_TCB                          | _service       | Capability to the TCB which is being operated on.                           |
| seL4_Bool                         | suspend_source | The invocation should also suspend the source thread.                       |
| $\mathtt{seL4}_{-}\mathtt{Uint8}$ | arch_flags     | Architecture dependent flags. These have no mearing on either x86 or ARM.   |
| seL4_Word<br>seL4_UserContext *   | count<br>regs  | The number of registers to read.  The structure to read the registers into. |

Return value: A return value of 0 indicates success. A non-zero value indicates that an error occurred. See Section 10.1 for a description of the message register and tag contents upon error.

Description: See Section 6.1.5

# 10.3.21 TCB - Resume

static inline int seL4\_TCB\_Resume

Resume a thread

| Type              | Name     | Description                                       |
|-------------------|----------|---|
| ${\tt seL4\_TCB}$ | _service | Capability to the TCB which is being operated on. |

Return value: A return value of 0 indicates success. A non-zero value indicates that an error occurred. See Section 10.1 for a description of the message register and tag contents upon error.

# 10.3.22 TCB - Set Breakpoint

## static inline int seL4\_TCB\_SetBreakpoint

Set or modify a thread's breakpoints or watchpoints. Calls to this function overwrite previous configurations for the target breakpoint. Do not use this with seL4\_SingleStep: the API will reject the call and return an error. Instead, use seL4\_TCB\_ConfigureSingleStepping to configure single-stepping.

| Type                           | Name               | Description   |
|--------------------------------|--------------------|---|
| seL4_TCB<br>seL4_Uint16        | _service<br>bp_num | Capability to the TCB which is being operated on. The API-ID of a target breakpoint. This ID will be a positive integer, with values ranging from 0 to seL4_NumHWBreakpoints - 1.   |
| $\mathtt{seL4}\_\mathtt{Word}$ | vaddr              | A virtual address which forms part of the match conditions for the triggering of the breakpoint.  |
| seL4_Word                      | type               | One of: seL4_InstructionBreakpoint, which specifies that the breakpoint should occur on instruction execution at the specified vaddr or seL4_DataBreakpoint, which states that the breakpoint should occur on data access at the specified vaddr.         |
| seL4_Word                      | size               | A positive integer indicating the trigger-span of the watchpoint. Must be zero when 'type' is seL4_InstructionBreakpoint.   |
| seL4_Word                      | rw                 | One of seL4_BreakOnRead, meaning the breakpoint will only be triggered on read-access; seL4_BreakOnWrite meaning the breakpoint will only be triggered on write-access, and seL4_BreakOnReadWrite meaning the breakpoint will be triggered on any access. |

Return value: A return value of 0 indicates success. A non-zero value indicates that an error occurred. See Section 10.1 for a description of the message register and tag contents upon error.

# 10.3.23 TCB - Set CPU Affinity

static inline int seL4\_TCB\_SetAffinity

Change a thread's current CPU in multicore machine

| Type                  | Name | Description   |
|-----------------------|------|---|
| seL4_TCB<br>seL4_Word |      | Capability to the TCB which is being operated on.<br>The thread's new CPU to run. |

Return value: A return value of 0 indicates success. A non-zero value indicates that an error occurred. See Section 10.1 for a description of the message register and tag contents upon error.

Description: See Section 6.1.1

# 10.3.24 TCB - Set IPC Buffer

static inline int seL4\_TCB\_SetIPCBuffer

Set a thread's IPC buffer

| Type                           | Name                | Description                                       |
|--------------------------------|---------------------|---|
| $\mathtt{seL4\_TCB}$           | _service            | Capability to the TCB which is being operated on. |
| $\mathtt{seL4}\_\mathtt{Word}$ | buffer              | Location of the thread's IPC buffer. Must be 512- |
|                                |                     | byte aligned. The IPC buffer may not cross a page |
|                                |                     | boundary.   |
| $\mathtt{seL4\_CPtr}$          | ${\tt bufferFrame}$ | Capability to a page containing the thread's IPC  |
|                                |                     | buffer.   |

Return value: A return value of 0 indicates success. A non-zero value indicates that an error occurred. See Section 10.1 for a description of the message register and tag contents upon error.

Description: See Sections 6.1 and 4.1

# 10.3.25 TCB - Set Maximum Controlled Priority

static inline int seL4\_TCB\_SetMCPriority

Change a thread's maximum controlled priority

| Type                           | Name      | Description                                       |  |
|--------------------------------|-----------|---|--|
| seL4_TCB                       | _service  | Capability to the TCB which is being operated on. |  |
| $\mathtt{seL4\_CPtr}$          | authority | Capability to the TCB to use the MCP from when    |  |
|                                |           | setting the MCP.                                  |  |
| $\mathtt{seL4}\_\mathtt{Word}$ | mcp       | The thread's new maximum controlled priority.     |  |

Return value: A return value of 0 indicates success. A non-zero value indicates that an error occurred. See Section 10.1 for a description of the message register and tag contents upon error.

Description: See Section 6.1.3

# 10.3.26 TCB - Set Priority

static inline int seL4\_TCB\_SetPriority

Change a thread's priority

| Type                  | Name      | Description                                       |
|-----------------------|-----------|---|
| $seL4\_TCB$           | _service  | Capability to the TCB which is being operated on. |
| $\mathtt{seL4\_CPtr}$ | authority | Capability to the TCB to use the MCP from when    |
|                       |           | setting the priority.                             |
| seL4_Word             | priority  | The thread's new priority.                        |

Return value: A return value of 0 indicates success. A non-zero value indicates that an error occurred. See Section 10.1 for a description of the message register and tag contents upon error.

# 10.3.27 TCB - Set Sched Params

static inline int seL4\_TCB\_SetSchedParams

Change a thread's priority and maximum controlled priority.

| Type                           | Name      | Description                                       |  |
|--------------------------------|-----------|---|--|
| seL4_TCB                       | _service  | Capability to the TCB which is being operated on. |  |
| $\mathtt{seL4\_CPtr}$          | authority | Capability to the TCB to use the MCP from when    |  |
|                                |           | setting the priority and MCP.                     |  |
| $\mathtt{seL4}\_\mathtt{Word}$ | mcp       | The thread's new maximum controlled priority.     |  |
| $\mathtt{seL4}\_\mathtt{Word}$ | priority  | The thread's new priority.                        |  |

Return value: A return value of 0 indicates success. A non-zero value indicates that an error occurred. See Section 10.1 for a description of the message register and tag contents upon error.

Description: See Section 6.1.3

# 10.3.28 TCB - Set Space

static inline int seL4\_TCB\_SetSpace

Set the fault endpoint, CSpace and VSpace of a thread

| Type                           | Name                 | Description  |
|--------------------------------|----------------------|--|
| seL4_TCB                       | _service             | Capability to the TCB which is being operated on.  |
| seL4_Word                      | fault_ep             | CPTR to the endpoint which receives IPCs when this thread faults. This capability is in the CSpace of the thread being configured. |
| $\mathtt{seL4\_CNode}$         | $cspace\_root$       | The new CSpace root.   |
| $\mathtt{seL4}\_\mathtt{Word}$ | cspace_root_data     | Optionally set the guard and guard size of   |
|                                |                      | the new root CNode. If set to zero, this parameter has no effect.  |
| $\mathtt{seL4\_CNode}$         | vspace_root          | The new VSpace root.   |
| $\mathtt{seL4}\_\mathtt{Word}$ | $vspace\_root\_data$ | Has no effect on x86 or ARM processors.  |

Return value: A return value of 0 indicates success. A non-zero value indicates that an error occurred. See Section 10.1 for a description of the message register and tag contents upon error.

Description: See Section 6.1

# 10.3.29 TCB - Suspend

static inline int seL4\_TCB\_Suspend

Suspend a thread

| Type     | Name     | Description                                       |  |
|----------|----------|---|--|
| seL4_TCB | _service | Capability to the TCB which is being operated on. |  |

Return value: A return value of 0 indicates success. A non-zero value indicates that an error occurred. See Section 10.1 for a description of the message register and tag contents upon error.

Description: See Section 6.1.2

#### 10.3.30 TCB - Unbind Notification

static inline int seL4\_TCB\_UnbindNotification

Unbinds any notification object from a TCB

| Type        | Name     | Description                                       |  |
|-------------|----------|---|--|
| $seL4\_TCB$ | _service | Capability to the TCB which is being operated on. |  |

Return value: A return value of 0 indicates success. A non-zero value indicates that an error occurred. See Section 10.1 for a description of the message register and tag contents upon error.

Description: See Section 5.3

# 10.3.31 TCB - Unset Breakpoint

static inline int seL4\_TCB\_UnsetBreakpoint

Disables a hardware breakpoint or watchpoint. The caller should assume that the underlying configuration of the hardware registers has also been cleared. Do not use this to clear single-stepping: the API will reject the call and return an error. Instead, use seL4\_TCB\_ConfigureSingleStepping to disable single-stepping.

| Type                    | Name               | Description   |  |
|-------------------------|--------------------|---|--|
| seL4_TCB<br>seL4_Uint16 | _service<br>bp_num | Capability to the TCB which is being operated on. The API-ID of a target breakpoint. This ID will be a positive integer, with values ranging from 0 to seL4_NumHWBreakpoints - 1. |  |

Return value: A return value of 0 indicates success. A non-zero value indicates that an error occurred. See Section 10.1 for a description of the message register and tag contents upon error.

Description: See Section 6.2.4

# 10.3.32 TCB - Write Registers

static inline int seL4\_TCB\_WriteRegisters

Set a thread's registers to the first count fields of a given seL4\_UserContext

| Type                           | Name             | Description   |
|--------------------------------|------------------|---|
| seL4_TCB                       | _service         | Capability to the TCB which is being operated on.                         |
| seL4_Bool                      | $resume\_target$ | The invocation should also resume the destination thread.                 |
| $\mathtt{seL4}\_{	t Uint8}$    | arch_flags       | Architecture dependent flags. These have no mearing on either x86 or ARM. |
| $\mathtt{seL4}\_\mathtt{Word}$ | count            | The number of registers to be set.  |
| seL4_UserContext *             | regs             | Data structure containing the new register values.                        |

Return value: A return value of 0 indicates success. A non-zero value indicates that an error occurred. See Section 10.1 for a description of the message register and tag contents upon error.

# 10.3.33 Untyped - Retype

static inline int seL4\_Untyped\_Retype

Retype an untyped object

| Type                           | Name                    | Description                                      |
|--------------------------------|-------------------------|--|
| seL4_Untyped                   | _service                | CPTR to an untyped object.                       |
| $\mathtt{seL4}\_\mathtt{Word}$ | type                    | The seL4 object type that we are retyping to.    |
| $\mathtt{seL4}\_\mathtt{Word}$ | $size\_bits$            | Used to determine the size of variable-sized ob- |
|                                |                         | jects.   |
| $\mathtt{seL4\_CNode}$         | root                    | CPTR to the CNode at the root of the destina-    |
|                                |                         | tion CSpace.                                     |
| $\mathtt{seL4}\_\mathtt{Word}$ | ${\tt node\_index}$     | CPTR to the destination CNode. Resolved rel-     |
|                                |                         | ative to the root parameter.                     |
| $\mathtt{seL4}\_\mathtt{Word}$ | ${\tt node\_depth}$     | Number of bits of node_index to translate when   |
|                                |                         | addressing the destination CNode.                |
| $\mathtt{seL4}\_\mathtt{Word}$ | ${\tt node\_offset}$    | Number of slots into the node at which capa-     |
|                                |                         | bilities start being placed.                     |
| seL4_Word                      | $\mathtt{num\_objects}$ | Number of capabilities to create.                |

Return value: A return value of 0 indicates success. A non-zero value indicates that an error occurred. See Section 10.1 for a description of the message register and tag contents upon error.

Description: Given a capability, \_service, to an untyped object, creates num\_objects of the requested type. Creates num\_objects capabilities to the new objects starting at node\_offset in the CNode specified by root, node\_index, and node\_depth.

For variable-sized kernel objects, the size\_bits argument is used to determine the size of objects to create. The relationship between size\_bits and object size depends on the type of object being created. See Section 2.4.2 for more information about object sizes.

See Section 2.4 for more information about how untyped memory is retyped.

See Section 3.1.3 for more information about the placement of capabilities to created objects.

# 10.4 x86-Specific Object Methods

# 10.4.1 General x86 Object Methods

# 10.4.1.1 ASID Control - Make Pool

static inline int seL4\_X86\_ASIDControl\_MakePool

Create an X86 ASID pool.

| Type                                 | Name                | Description  |
|--------------------------------------|---------------------|--|
| seL4_X86_ASIDControl<br>seL4_Untyped | _service<br>untyped | The master ASIDControl capability. Capability to an untyped memory object that will become the pool. Must be 4K bytes. |
| seL4_CNode                           | root                | CPTR to the CNode that forms the root of the destination CSpace. Must be at a depth of 32.                             |
| seL4_Word                            | index               | CPTR to the destination slot. Resolved from the root of the destination CSpace.  |
| seL4_Uint8                           | depth               | Number of bits of index to resolve to find the destination slot.   |

Return value: A return value of 0 indicates success. A non-zero value indicates that an error occurred. See Section 10.1 for a description of the message register and tag contents upon error.

# 10.4.1.2 ASID Pool - Assign

static inline int seL4\_X86\_ASIDPool\_Assign

Assign an ASID pool.

| Type              | Name     | Description  |
|-------------------|----------|--|
| seL4_X86_ASIDPool | _service | The ASID pool which is being assigned to.  |
|                   |          | Must not be full. Each ASID pool can contain 1024 entries.   |
| seL4_CPtr         | vroot    | The page directory that is being assigned to<br>an ASID pool. Must not already be assigned<br>to an ASID pool. |

Return value: A return value of 0 indicates success. A non-zero value indicates that an error occurred. See Section 10.1 for a description of the message register and tag contents upon error.

Description: See Chapter 7

# 10.4.1.3 Extended Page Table Page Directory - Map

static inline int seL4\_X86\_EPTPD\_Map

Map an EPT page directory.

| Type                  | Name     | Description   |
|-----------------------|----------|---|
| seL4_X86_EPTPD        | _service | Capability to the EPT PD being operated on.   |
| seL4_X86_EPTPML4      | pml4     | Capability to the EPT root which will contain the mapping                           |
| seL4_Word             | gpa      | Guest physical address to map the page into.  |
| seL4_X86_VMAttributes | attr     | VM attributes for the mapping. Possible values for this type are given in Chapter 7 |

Return value: A return value of 0 indicates success. A non-zero value indicates that an error occurred. See Section 10.1 for a description of the message register and tag contents upon error.

# 10.4.1.4 Extended Page Table Page Directory - Unmap

static inline int seL4\_X86\_EPTPD\_Unmap

Unmap an EPT page directory.

| Type           | Name     | Description                                 |
|----------------|----------|---|
| seL4_X86_EPTPD | _service | Capability to the EPT PD being operated on. |

Return value: A return value of 0 indicates success. A non-zero value indicates that an error occurred. See Section 10.1 for a description of the message register and tag contents upon error.

Description: See Chapter 7

# 10.4.1.5 Extended Page Table Page Directory Page Table - Map

static inline int seL4\_X86\_EPTPDPT\_Map

Map an EPT page directory page table.

| Type                            | Name     | Description   |
|---------------------------------|----------|---|
| seL4_X86_EPTPDPT                | _service | Capability to the EPT PDPT being operated on.                                       |
| seL4_X86_EPTPML4                | pml4     | Capability to the EPT root which will contain the mapping                           |
| $\mathtt{seL4}_{	extsf{L}}Word$ | gpa      | Guest physical address to map the page into.  |
| seL4_X86_VMAttributes           | attr     | VM attributes for the mapping. Possible values for this type are given in Chapter 7 |

Return value: A return value of 0 indicates success. A non-zero value indicates that an error occurred. See Section 10.1 for a description of the message register and tag contents upon error.

# 10.4.1.6 Extended Page Table Page Directory Page Table - Unmap

static inline int seL4\_X86\_EPTPDPT\_Unmap

Unmap an EPT page directory page table.

| Type             | Name     | Description                               |
|------------------|----------|---|
| seL4_X86_EPTPDPT | _service | Capability to the EPT PDPT being operated |
|                  |          | on.                                       |

Return value: A return value of 0 indicates success. A non-zero value indicates that an error occurred. See Section 10.1 for a description of the message register and tag contents upon error.

Description: See Chapter 7

# 10.4.1.7 Extended Page Table Page Table - Map

static inline int seL4\_X86\_EPTPT\_Map

Map an EPT page table.

| Type                  | Name     | Description   |
|-----------------------|----------|---|
| seL4_X86_EPTPT        | _service | Capability to the EPT PT being operated on.   |
| seL4_X86_EPTPML4      | pml4     | Capability to the EPT root which will contain the mapping                           |
| seL4_Word             | gpa      | Guest physical address to map the page into.  |
| seL4_X86_VMAttributes | attr     | VM attributes for the mapping. Possible values for this type are given in Chapter 7 |

Return value: A return value of 0 indicates success. A non-zero value indicates that an error occurred. See Section 10.1 for a description of the message register and tag contents upon error.

# 10.4.1.8 Extended Page Table Page Table - Unmap

static inline int seL4\_X86\_EPTPT\_Unmap

Unmap an EPT page table.

| Type           | Name     | Description                                 |
|----------------|----------|---|
| seL4_X86_EPTPT | _service | Capability to the EPT PT being operated on. |

Return value: A return value of 0 indicates success. A non-zero value indicates that an error occurred. See Section 10.1 for a description of the message register and tag contents upon error.

Description: See Chapter 7

# 10.4.1.9 I/O Page Table - Map

static inline int seL4\_X86\_IOPageTable\_Map

Map an IO page table into an IOSpace.

| Type                           | Name     | Description                             |
|--------------------------------|----------|---|
| seL4_X86_IOPageTable           | _service | Capability to the I/O page table being  |
|                                |          | operated on.                            |
| $seL4\_X86\_IOSpace$           | iospace  | The IOSpace to map the page table into. |
| $\mathtt{seL4}\_\mathtt{Word}$ | ioaddr   | The address to map the page table at.   |

Return value: A return value of 0 indicates success. A non-zero value indicates that an error occurred. See Section 10.1 for a description of the message register and tag contents upon error.

# 10.4.1.10 I/O Page Table - Unmap

static inline int seL4\_X86\_IOPageTable\_Unmap

Unmap an IO page table from an IOSpace.

| Type                 | Name     | Description   |
|----------------------|----------|---|
| seL4_X86_IOPageTable | _service | Capability to the I/O page table being operated on.The page table to unmap. |

Return value: A return value of 0 indicates success. A non-zero value indicates that an error occurred. See Section 10.1 for a description of the message register and tag contents upon error.

Description: See Section 8.2.3

# 10.4.1.11 I/O Port - In16

static inline seL4\_X86\_IOPort\_In16\_t seL4\_X86\_IOPort\_In16

Read 16 bits from an IO port.

| Type            | Name     | Description             |
|-----------------|----------|-------------------------|
| seL4_X86_IOPort | _service | An I/O Port capability. |
| seL4_Uint16     | port     | The port to read from.  |

Return value: A seL4\_X86\_IOPort\_In16\_t structure as described in Section 8.2.2.

Description: See Section 8.2.2

# 10.4.1.12 I/O Port - In32

static inline seL4\_X86\_IOPort\_In32\_t seL4\_X86\_IOPort\_In32

Read 32 bits from an IO port.

| Type                           | Name             | Description                                    |
|--------------------------------|------------------|--|
| seL4_X86_IOPort<br>seL4_Uint16 | _service<br>port | An I/O Port capability. The port to read from. |

Return value: A seL4\_X86\_IOPort\_In32\_t structure as described in Section 8.2.2.

# 10.4.1.13 I/O Port - In8

static inline seL4\_X86\_IOPort\_In8\_t seL4\_X86\_IOPort\_In8

Read 8 bits from an IO port.

| Type                           | Name             | Description                                    |
|--------------------------------|------------------|--|
| seL4_X86_IOPort<br>seL4_Uint16 | _service<br>port | An I/O Port capability. The port to read from. |

Return value: A seL4\_X86\_IOPort\_In8\_t structure as described in Section 8.2.2.

Description: See Section 8.2.2

# 10.4.1.14 I/O Port - Out16

static inline int seL4\_X86\_IOPort\_Out16

Write 16 bits to an IO port.

| Type                                      | Name                     | Description   |
|---|--------------------------|---|
| seL4_X86_IOPort<br>seL4_Word<br>seL4_Word | _service<br>port<br>data | An I/O Port capability. The port to write to. Data to write to the IO port. |

Return value: A return value of 0 indicates success. A non-zero value indicates that an error occurred. See Section 10.1 for a description of the message register and tag contents upon error.

 $Description: \ {\bf See \ Section} \ 8.2.2$ 

# 10.4.1.15 I/O Port - Out32

static inline int seL4\_X86\_IOPort\_Out32

Write 32 bits to an IO port.

| Type                                      | Name                     | Description   |
|---|--------------------------|---|
| seL4_X86_IOPort<br>seL4_Word<br>seL4_Word | _service<br>port<br>data | An I/O Port capability. The port to write to. Data to write to the IO port. |

Return value: A return value of 0 indicates success. A non-zero value indicates that an error occurred. See Section 10.1 for a description of the message register and tag contents upon error.

Description: See Section 8.2.2

# 10.4.1.16 I/O Port - Out8

static inline int seL4\_X86\_IOPort\_Out8

Write 8 bits to an IO port.

| Type                                      | Name                     | Description   |
|---|--------------------------|---|
| seL4_X86_IOPort<br>seL4_Word<br>seL4 Word | _service<br>port<br>data | An I/O Port capability. The port to write to. Data to write to the IO port. |

Return value: A return value of 0 indicates success. A non-zero value indicates that an error occurred. See Section 10.1 for a description of the message register and tag contents upon error.

# 10.4.1.17 IRQ Control - Get I/O APIC

static inline int seL4\_IRQControl\_GetIOAPIC

Create an IRQ handler capability for an interrupt from an IOAPIC.

| Type                            | Name     | Description  |
|---------------------------------|----------|--|
| ${\tt seL4\_IRQControl}$        | _service | An IRQControl capability. This gives you the authority to make this call.                          |
| $\mathtt{seL4\_CNode}$          | root     | CPTR to the CNode that forms the root of the destination CSpace. Must be at a depth of 32.         |
| seL4_Word                       | index    | CPTR to the destination slot. Resolved from the root of the destination CSpace.                    |
| $\mathtt{seL4}\_\mathtt{Uint8}$ | depth    | Number of bits of index to resolve to find the destination slot.                                   |
| seL4_Word                       | ioapic   | Zero based index of IOAPIC to get interrupt<br>from, ordered the same as in ACPI tables            |
| $\mathtt{seL4}\_\mathtt{Word}$  | pin      | IOAPIC pin that generates the interrupt.   |
| seL4_Word                       | level    | Indicates whether the IOAPIC should be programmed to treat this interrupt as level triggered.      |
| seL4_Word                       | polarity | Indicates whether the IOAPIC should be programmed to treat this interrupt as high or low triggered |
| seL4_Word                       | vector   | CPU vector to deliver the interrupt to.  |

Return value: A return value of 0 indicates success. A non-zero value indicates that an error occurred. See Section 10.1 for a description of the message register and tag contents upon error.

Description: See Section 8.1 and Section 8.2.1.

# 10.4.1.18 IRQ Control - Get MSI

static inline int seL4\_IRQControl\_GetMSI

Create an IRQ handler capability for an interrupt from an MSI.

| Type                           | Name                                   | Description                                      |
|--------------------------------|--|--|
| ${\tt seL4\_IRQControl}$       | _service                               | An IRQControl capability. This gives you the     |
|                                |  | authority to make this call.                     |
| seL4_CNode                     | root                                   | CPTR to the CNode that forms the root of the     |
| 1 / 11 1                       |  | destination CSpace. Must be at a depth of 32.    |
| seL4_Word                      | index                                  | CPTR to the destination slot. Resolved from      |
| 1 4 11:+0                      | 1 +1-                                  | the root of the destination CSpace.              |
| $\mathtt{seL4\_Uint8}$         | depth                                  | Number of bits of index to resolve to find the   |
|                                |  | destination slot.                                |
| $\mathtt{seL4}	ext{\_Word}$    | $\mathtt{pci}_{	extsf{-}}\mathtt{bus}$ | PCI bus ID of the device that will generate the  |
|                                |  | interrupt.                                       |
| $\mathtt{seL4}\_\mathtt{Word}$ | $\mathtt{pci\_dev}$                    | PCI device ID of the device that will generate   |
|                                |  | the interrupt.                                   |
| $\mathtt{seL4}\_\mathtt{Word}$ | $\mathtt{pci\_func}$                   | PCI function ID of the device that will generate |
|                                |  | the interrupt.                                   |
| $\mathtt{seL4}\_\mathtt{Word}$ | handle                                 | Value of the handle programmed into the data     |
|                                |  | portion of the MSI.                              |
| seL4_Word                      | vector                                 | CPU vector to deliver the interrupt to.          |

Return value: A return value of 0 indicates success. A non-zero value indicates that an error occurred. See Section 10.1 for a description of the message register and tag contents upon error.

Description: See Section 8.1 and Section 8.2.1.

#### 10.4.1.19 Page - Get Address

static inline seL4\_X86\_Page\_GetAddress\_t seL4\_X86\_Page\_GetAddress

Get the physical address of the underlying frame.

| Type          | Name     | Description                               |
|---------------|----------|---|
| seL4_X86_Page | _service | Capability to the page being operated on. |

Return value: A seL4\_IA32\_Page\_GetAddress\_t struct that contains a seL4\_Word paddr, which holds the physical address of the page, and int error. See Section 10.1 for a description of the message register and tag contents upon error.

# 10.4.1.20 Page - Map EPT

static inline int seL4\_X86\_Page\_MapEPT

TODO

| Type                          | Name     | Description                           |
|-------------------------------|----------|---------------------------------------|
| seL4_X86_Page                 | _service | Capability to the page being operated |
|                               |          | on.                                   |
| seL4_X86_EPTPML4              | vroot    | TODO                                  |
| $\mathtt{seL4}	ext{\_Word}$   | vaddr    | TODO                                  |
| $\mathtt{seL4\_CapRights\_t}$ | rights   | TODO                                  |
| seL4_X86_VMAttributes         | attr     | TODO                                  |

Return value: A return value of 0 indicates success. A non-zero value indicates that an error occurred. See Section 10.1 for a description of the message register and tag contents upon error.

Description: TODO

# 10.4.1.21 Page - Map I/O

static inline int seL4\_X86\_Page\_MapIO

Map a page into an IOSpace.

| Type                              | Name                | Description  |
|-----------------------------------|---------------------|--|
| seL4_X86_Page<br>seL4_X86_IOSpace | _service<br>iospace | Capability to the page being operated on.  The IOSpace that the frame is being mapped into |
| $seL4\_CapRights\_t$              | rights              | Rights for the mapping. Possible values for this type are given in Section 3.1.4           |
| seL4_Word                         | ioaddr              | The address that the frame is being mapped at.   |

Return value: A return value of 0 indicates success. A non-zero value indicates that an error occurred. See Section 10.1 for a description of the message register and tag contents upon error.

# 10.4.1.22 Page - Map

static inline int seL4\_X86\_Page\_Map

Map a page into an address space.

| Type                          | Name            | Description  |
|-------------------------------|-----------------|--|
| seL4_X86_Page                 | _service        | Capability to the page being operated  |
| seL4_CPtr                     | vroot           | on. Capability to the VSpace which will contain the mapping  |
| seL4_Word<br>seL4_CapRights_t | vaddr<br>rights | Virtual address to map the page into.<br>Rights for the mapping. Possible values<br>for this type are given in Section 3.1.4 |
| seL4_X86_VMAttributes         | attr            | VM attributes for the mapping. Possible values for this type are given in Chapter 7  |

Return value: A return value of 0 indicates success. A non-zero value indicates that an error occurred. See Section 10.1 for a description of the message register and tag contents upon error.

Description: See Chapter 7

# 10.4.1.23 Page - Remap

static inline int seL4\_X86\_Page\_Remap

Remap a page.

| Type                       | Name     | Description  |
|----------------------------|----------|--|
| seL4_X86_Page              | _service | Capability to the page being operated  |
| seL4_CPtr                  | vroot    | on. Capability to the VSpace which will con-   |
| ${\tt seL4\_CapRights\_t}$ | rights   | tain the mapping Rights for the mapping. Possible values for this type are given in Section 2.1.4                            |
| seL4_X86_VMAttributes      | attr     | for this type are given in Section 3.1.4 VM attributes for the mapping. Possible values for this type are given in Chapter 7 |

Return value: A return value of 0 indicates success. A non-zero value indicates that an error occurred. See Section 10.1 for a description of the message register and tag contents upon error.

# 10.4.1.24 Page - Unmap

static inline int seL4\_X86\_Page\_Unmap

Unmap a page.

| Type          | Name     | Description                               |
|---------------|----------|---|
| seL4_X86_Page | _service | Capability to the page being operated on. |

Return value: A return value of 0 indicates success. A non-zero value indicates that an error occurred. See Section 10.1 for a description of the message register and tag contents upon error.

Description: See Chapter 7

# 10.4.1.25 Page Directory - Get Status Bits

static inline seL4\_X86\_PageDirectory\_GetStatusBits\_t seL4\_X86\_PageDirectory\_GetStatusBits

Retrieve the accessed and dirty bits of a page mapped mapped into an address space.

| Type                   | Name     | Description   |
|------------------------|----------|---|
| seL4_X86_PageDirectory | _service | Capability to the page directory being operated on. Capability to the address space to query. |
| seL4_Word              | vaddr    | Virtual address of the page to query  |

Return value: A seL4\_X86\_PageDirectory\_GetStatusBits\_t structure.

# 10.4.1.26 Page Directory - Map

static inline int seL4\_X86\_PageDirectory\_Map

Map a page directory.

| Type                           | Name     | Description   |
|--------------------------------|----------|---|
| seL4_X86_PageDirectory         | _service | Capability to the page directory being operated on.                                 |
| seL4_CPtr                      | vroot    | Capability to the VSpace which will contain the mapping                             |
| $\mathtt{seL4}\_\mathtt{Word}$ | vaddr    | Virtual address to map the page into.   |
| seL4_X86_VMAttributes          | attr     | VM attributes for the mapping. Possible values for this type are given in Chapter 7 |

Return value: A return value of 0 indicates success. A non-zero value indicates that an error occurred. See Section 10.1 for a description of the message register and tag contents upon error.

Description: See Chapter 7

# 10.4.1.27 Page Directory - Unmap

static inline int seL4\_X86\_PageDirectory\_Unmap

Unmap a page directory.

| Type                   | Name     | Description   |
|------------------------|----------|---|
| seL4_X86_PageDirectory | _service | Capability to the page directory being operated on. |

Return value: A return value of 0 indicates success. A non-zero value indicates that an error occurred. See Section 10.1 for a description of the message register and tag contents upon error.

# 10.4.1.28 Page Table - Map

static inline int seL4\_X86\_PageTable\_Map

Map a page table into an address space.

| Type                  | Name     | Description   |
|-----------------------|----------|---|
| seL4_X86_PageTable    | _service | Capability to the page table being operated on.                                     |
| seL4_CPtr             | vroot    | Capability to the VSpace which will contain the mapping                             |
| seL4_Word             | vaddr    | Virtual address to map the page into.   |
| seL4_X86_VMAttributes | attr     | VM attributes for the mapping. Possible values for this type are given in Chapter 7 |

Return value: A return value of 0 indicates success. A non-zero value indicates that an error occurred. See Section 10.1 for a description of the message register and tag contents upon error.

Description: See Chapter 7

# 10.4.1.29 Page Table - Unmap

static inline int seL4\_X86\_PageTable\_Unmap

Unmap a page table from its address space and zero it out.

| Type               | Name     | Description                                 |
|--------------------|----------|---|
| seL4_X86_PageTable | _service | Capability to the page table being operated |
|                    |          | on.   |

Return value: A return value of 0 indicates success. A non-zero value indicates that an error occurred. See Section 10.1 for a description of the message register and tag contents upon error.

#### 10.4.1.30 TCB - Set EPT Root

static inline int seL4\_TCB\_SetEPTRoot

Set the EPT root of a thread

| Type                  | Name | Description  |
|-----------------------|------|--|
| seL4_TCB<br>seL4_CPtr |      | TODO<br>CPTR to an EPT PML4 object to act as the guest<br>mode vspace root |

Return value: A return value of 0 indicates success. A non-zero value indicates that an error occurred. See Section 10.1 for a description of the message register and tag contents upon error.

Description: See Section 6.4.

# 10.4.1.31 VCPU - Disable IO Port

static inline int seL4\_X86\_VCPU\_DisableIOPort

Disable I/O port range in privileged execution

| Type                           | Name         | Description                            |
|--------------------------------|--------------|--|
| seL4_X86_VCPU                  | $\_$ service | VCPU object to operate on              |
| $\mathtt{seL4}\_\mathtt{Word}$ | low          | Start of the I/O port range to disable |
| $\mathtt{seL4}\_\mathtt{Word}$ | high         | Last I/O port in the range to disable  |

Return value: A return value of 0 indicates success. A non-zero value indicates that an error occurred. See Section 10.1 for a description of the message register and tag contents upon error.

Description: Disable a range of I/O ports for direct access by the execution mode in the VCPU.

#### 10.4.1.32 VCPU - Enable IO Port

static inline int seL4\_X86\_VCPU\_EnableIOPort

Enable I/O port range in guest execution

| Type                           | Name     | Description                                       |
|--------------------------------|----------|---|
| seL4_X86_VCPU                  | _service | VCPU object to operate on                         |
| $\mathtt{seL4\_CPtr}$          | ioPort   | I/O port capability whose authority is being del- |
|                                |          | egating   |
| $\mathtt{seL4}\_\mathtt{Word}$ | low      | Start of the I/O port range to enable             |
| $\mathtt{seL4}\_\mathtt{Word}$ | high     | Last I/O port in the range to enable              |

Return value: A return value of 0 indicates success. A non-zero value indicates that an error occurred. See Section 10.1 for a description of the message register and tag contents upon error.

Description: Enables a range of I/O ports for direct access by the execution mode in the VCPU. The requested port range must be a sub range of the provided I/O port capability.

This also establishes a link between the provided I/O port capability and the VCPU, see Section 6.4 for details.

#### 10.4.1.33 VCPU - Read VMCS

static inline seL4\_X86\_VCPU\_ReadVMCS\_t seL4\_X86\_VCPU\_ReadVMCS

Read VMCS field from the hardware

| Type                           | Name     | Description                         |
|--------------------------------|----------|-------------------------------------|
| seL4_X86_VCPU                  | _service | VCPU object to operate on           |
| $\mathtt{seL4}\_\mathtt{Word}$ | field    | Field to give to vmread instruction |

Return value: A seL4\_X86\_VCPU\_ReadVMCS\_t struct that contains a seL4\_Word value, which holds the return result of the vmread instruction, and int error. See Section 10.1 for a description of the message register and tag contents upon error.

Description: Thin wrapper around the vmread instruction that is performed on the VMCS region that is part of the VCPU object. After validating that a legal field is requested the value of 'vmread' is returned directly in the result.

#### 10.4.1.34 VCPU - Set TCB

static inline int seL4\_X86\_VCPU\_SetTCB

Bind TCB to VCPU

| Type          | Name     | Description                |
|---------------|----------|----------------------------|
| seL4_X86_VCPU | _service | VCPU object to operate on  |
| seL4_CNode    | tcb      | CPTR of the TCB to bind to |

Return value: A return value of 0 indicates success. A non-zero value indicates that an error occurred. See Section 10.1 for a description of the message register and tag contents upon error.

Description: Configures the one-to-one binding of a VCPU and TCB, overwriting any previous binding in both. See Section 6.4.

# 10.4.1.35 VCPU - Write Registers

static inline int seL4\_X86\_VCPU\_WriteRegisters

Set guest mode registers to the fields of a given seL4\_VCPUContext

| Type                             | Name | Description  |
|----------------------------------|------|--|
| seL4_X86_VCPU seL4_VCPUContext * |      | VCPU object to operate on<br>Data structure containing the new register<br>values. |

Return value: A return value of 0 indicates success. A non-zero value indicates that an error occurred. See Section 10.1 for a description of the message register and tag contents upon error.

Description: Sets the guest mode registers, which is any registers not already part of the VMCS.

# 10.4.1.36 VCPU - Write VMCS

static inline seL4\_X86\_VCPU\_WriteVMCS\_t seL4\_X86\_VCPU\_WriteVMCS

Write VMCS field to the hardware

| Type                           | Name     | Description                              |
|--------------------------------|----------|--|
| seL4_X86_VCPU                  | _service | VCPU object to operate on                |
| $\mathtt{seL4}	ext{\_Word}$    | field    | Field to give to vmwrite instruction     |
| $\mathtt{seL4}\_\mathtt{Word}$ | value    | Value to write using vmwrite instruction |

Return value: A seL4\_X86\_VCPU\_WriteVMCS\_t struct that contains a seL4\_Word writen, which holds the final value written with the vmwrite instruction, and int error. See Section 10.1 for a description of the message register and tag contents upon error.

Description: Thin wrapper around the 'vmwrite' instruction that is performed on the VMCS region that is part of the VCPU object. As well as validating that a legal field is requested, the value may be modified to ensure any bits that are fixed in the hardware are correct, and that any features required for kernel correctness are not disabled (see Section 6.4).

The final value written to the hardware is returned and can be compared to the input parameter to determine what bits the kernel changed.

# 10.4.2 IA32-Specific Object Methods

No methods.

# 10.4.3 x86\_64-Specific Object Methods

# 10.4.3.1 PDPT - Map

static inline int seL4\_X86\_PDPT\_Map

TODO

| Type                            | Name     | Description |
|---------------------------------|----------|-------------|
| seL4_X86_PDPT                   | _service | TODO        |
| seL4_X64_PML4                   | pml4     | TODO        |
| seL4_Word                       | vaddr    | TODO        |
| ${\tt seL4\_X86\_VMAttributes}$ | attr     | TODO        |

Return value: A return value of 0 indicates success. A non-zero value indicates that an error occurred. See Section 10.1 for a description of the message register and tag contents upon error.

Description: TODO

# 10.4.3.2 PDPT - Unmap

static inline int seL4\_X86\_PDPT\_Unmap

TODO

| Type          | Name     | Description |
|---------------|----------|-------------|
| seL4_X86_PDPT | _service | TODO        |

Return value: A return value of 0 indicates success. A non-zero value indicates that an error occurred. See Section 10.1 for a description of the message register and tag contents upon error.

Description: TODO

# 10.5 ARM-Specific Object Methods

# 10.5.1 General ARM Object Methods

# 10.5.1.1 ASID Control - Make Pool

static inline int seL4\_ARM\_ASIDControl\_MakePool

Create an ASID Pool.

| Type                              | Name     | Description  |
|-----------------------------------|----------|--|
| seL4_ARM_ASIDControl              | _service | The master ASIDControl capability being operated on.                                       |
| $\mathtt{seL4}\_\mathtt{Untyped}$ | untyped  | Capability to an untyped memory object that will become the pool. Must be 4K bytes.        |
| $\mathtt{seL4\_CNode}$            | root     | CPTR to the CNode that forms the root of the destination CSpace. Must be at a depth of 32. |
| seL4_Word                         | index    | CPTR to the destination slot. Resolved from the root of the destination CSpace.            |
| seL4_Uint8                        | depth    | Number of bits of index to resolve to find the destination slot.                           |

Return value: A return value of 0 indicates success. A non-zero value indicates that an error occurred. See Section 10.1 for a description of the message register and tag contents upon error.

# 10.5.1.2 ASID Pool - Asid Pool Assign

static inline int seL4\_ARM\_ASIDPool\_Assign

Assign an ASID Pool.

| Type              | Name     | Description  |
|-------------------|----------|--|
| seL4_ARM_ASIDPool | _service | The ASID pool which is being assigned to.  |
|                   |          | Must not be full. Each ASID pool can contain 1024 entries.   |
| seL4_CPtr         | vroot    | The page directory that is being assigned to<br>an ASID pool. Must not already be assigned<br>to an ASID pool. |

Return value: A return value of 0 indicates success. A non-zero value indicates that an error occurred. See Section 10.1 for a description of the message register and tag contents upon error.

Description: See Chapter 7.

# 10.5.1.3 I/O Page Table - Map

static inline int seL4\_ARM\_IOPageTable\_Map

TODO

| Type                           | Name     | Description |
|--------------------------------|----------|-------------|
| seL4_ARM_IOPageTable           | _service | TODO        |
| $\mathtt{seL4\_ARM\_IOSpace}$  | iospace  | TODO        |
| $\mathtt{seL4}\_\mathtt{Word}$ | ioaddr   | TODO        |

Return value: A return value of 0 indicates success. A non-zero value indicates that an error occurred. See Section 10.1 for a description of the message register and tag contents upon error.

Description: TODO

# 10.5.1.4 I/O Page Table - Unmap

static inline int seL4\_ARM\_IOPageTable\_Unmap

TODO

| Type                 | Name     | Description |
|----------------------|----------|-------------|
| seL4_ARM_IOPageTable | _service | TODO        |

Return value: A return value of 0 indicates success. A non-zero value indicates that an error occurred. See Section 10.1 for a description of the message register and tag contents upon error.

Description: TODO

# 10.5.1.5 Page - Clean Data

static inline int seL4\_ARM\_Page\_Clean\_Data

Cleans the data cache out to RAM. The start and end are relative to the page being serviced.

| Type                       | Name                             | Description  |
|----------------------------|----------------------------------|--|
| seL4_ARM_Page<br>seL4_Word | _service<br>start_offset         | Capability to the page being operated on.<br>The offset, relative to the start of the page<br>inclusive. |
| seL4_Word                  | $\mathtt{end}_{	extsf{-}}offset$ | The offset, relative to the start of the page exclusive.   |

Return value: A return value of 0 indicates success. A non-zero value indicates that an error occurred. See Section 10.1 for a description of the message register and tag contents upon error.

# 10.5.1.6 Page - Clean and Invalidate Data

static inline int seL4\_ARM\_Page\_CleanInvalidate\_Data

Clean and invalidates the cache range within the given page. The range will be flushed out to RAM. The start and end are relative to the page being serviced.

| Type                       | Name                        | Description   |
|----------------------------|-----------------------------|---|
| seL4_ARM_Page<br>seL4_Word | _service<br>start_offset    | Capability to the page being operated on.  The offset, relative to the start of the page inclusive. |
| seL4_Word                  | $\mathtt{end}_{\mathtt{o}}$ | The offset, relative to the start of the page exclusive.  |

Return value: A return value of 0 indicates success. A non-zero value indicates that an error occurred. See Section 10.1 for a description of the message register and tag contents upon error.

Description: See Chapter 7.

# 10.5.1.7 Page - Get Address

 $\verb|static| in line seL4\_ARM\_Page\_GetAddress\_t seL4\_ARM\_Page\_GetAddress|$ 

Get the physical address of the underlying frame.

| Type          | Name     | Description                               |
|---------------|----------|---|
| seL4_ARM_Page | _service | Capability to the page being operated on. |

Return value: A seL4\_ARM\_Page\_GetAddress\_t struct that contains a seL4\_Word paddr, which holds the physical address of the page, and int error. See Section 10.1 for a description of the message register and tag contents upon error.

# 10.5.1.8 Page - Invalidate Data

# static inline int seL4\_ARM\_Page\_Invalidate\_Data

Invalidates the cache range within the given page. The start and end are relative to the page being serviced and should be aligned to a cache line boundary where possible. An additional clean is performed on the outer cache lines if the start and end are not aligned, to clean out the bytes between the requested and the cache line boundary.

| Type                       | Name                                       | Description   |
|----------------------------|--|---|
| seL4_ARM_Page<br>seL4_Word | _service<br>start_offset                   | Capability to the page being operated on.  The offset, relative to the start of the page inclusive. |
| seL4_Word                  | $\mathtt{end}_{\mathtt{-}}\mathtt{offset}$ | The offset, relative to the start of the page exclusive.  |

Return value: A return value of 0 indicates success. A non-zero value indicates that an error occurred. See Section 10.1 for a description of the message register and tag contents upon error.

Description: See Chapter 7.

#### 10.5.1.9 Page - Map I/O

static inline int seL4\_ARM\_Page\_MapIO

| Type   | Name                                    | Description  |
|--|---|--|
| seL4_ARM_Page<br>seL4_ARM_IOSpace<br>seL4_CapRights_t<br>seL4_Word | _service<br>iospace<br>rights<br>ioaddr | Capability to the page being operated on. TODO TODO TODO |

Return value: A return value of 0 indicates success. A non-zero value indicates that an error occurred. See Section 10.1 for a description of the message register and tag contents upon error.

Description: TODO

# 10.5.1.10 Page - Map

static inline int seL4\_ARM\_Page\_Map

Map a page into an address space.

| Type                               | Name     | Description                               |
|------------------------------------|----------|---|
| seL4_ARM_Page                      | _service | Capability to the page being operated     |
|                                    |          | on.                                       |
| $\mathtt{seL4\_CPtr}$              | pd       | Capability to the VSpace which will con-  |
|                                    |          | tain the mapping.                         |
| seL4_Word                          | vaddr    | Virtual address to map the page into.     |
| seL4_CapRights_t                   | rights   | Rights for the mapping. Possible values   |
|                                    |          | for this type are given in Section 3.1.4. |
| $\mathtt{seL4\_ARM\_VMAttributes}$ | attr     | VM Attributes for the mapping. Pos-       |
|                                    |          | sible values for this type are given in   |
|                                    |          | Chapter 7.                                |

Return value: A return value of 0 indicates success. A non-zero value indicates that an error occurred. See Section 10.1 for a description of the message register and tag contents upon error.

Description: See Chapter 7.

# 10.5.1.11 Page - Remap

static inline int seL4\_ARM\_Page\_Remap

Remap a page.

| Type                  | Name     | Description  |
|-----------------------|----------|--|
| seL4_ARM_Page         | _service | Capability to the page being operated  |
| seL4_CPtr             | pd       | on. Capability to the VSpace which will con-   |
| seL4_CapRights_t      | rights   | tain the mapping. Rights for the mapping. Possible values  |
| seL4_ARM_VMAttributes | attr     | for this type are given in Section 3.1.4. VM Attributes for the mapping. Possible values for this type are given in Chapter 7. |

Return value: A return value of 0 indicates success. A non-zero value indicates that an error occurred. See Section 10.1 for a description of the message register and tag contents upon error.

# 10.5.1.12 Page - Unify Instruction

static inline int seL4\_ARM\_Page\_Unify\_Instruction

Unify Instruction Cache. Cleans data lines to point of unification, invalidate corresponding instruction lines to point of unification, then invalidates branch predictors. The start and end are relative to the page being serviced.

| Type                       | Name                     | Description   |
|----------------------------|--------------------------|---|
| seL4_ARM_Page<br>seL4_Word | _service<br>start_offset | Capability to the page being operated on.  The offset, relative to the start of the page inclusive. |
| seL4_Word                  | end_offset               | The offset, relative to the start of the page exclusive.  |

Return value: A return value of 0 indicates success. A non-zero value indicates that an error occurred. See Section 10.1 for a description of the message register and tag contents upon error.

Description: See Chapter 7.

#### 10.5.1.13 Page - Unmap

static inline int seL4\_ARM\_Page\_Unmap

Unmap a page.

| Type              | Name         | Description                               |
|-------------------|--------------|---|
| $seL4\_ARM\_Page$ | $\_$ service | Capability to the page being operated on. |

Return value: A return value of 0 indicates success. A non-zero value indicates that an error occurred. See Section 10.1 for a description of the message register and tag contents upon error.

# 10.5.1.14 Page Table - Map

static inline int seL4\_ARM\_PageTable\_Map

Map a page table into an address space.

| Type                  | Name     | Description  |
|-----------------------|----------|--|
| seL4_ARM_PageTable    | _service | Capability to the page table being operated on.                                      |
| seL4_CPtr             | pd       | Capability to the VSpace which will contain the mapping.                             |
| seL4_Word             | vaddr    | Virtual address to map the page into.  |
| seL4_ARM_VMAttributes | attr     | VM Attributes for the mapping. Possible values for this type are given in Chapter 7. |

Return value: A return value of 0 indicates success. A non-zero value indicates that an error occurred. See Section 10.1 for a description of the message register and tag contents upon error.

Description: See Chapter 7

# 10.5.1.15 Page Table - Unmap

static inline int seL4\_ARM\_PageTable\_Unmap

Unmap a page table from its address space and zero it out.

| Type               | Name     | Description                                 |
|--------------------|----------|---|
| seL4_ARM_PageTable | _service | Capability to the page table being operated |
|                    |          | on.   |

Return value: A return value of 0 indicates success. A non-zero value indicates that an error occurred. See Section 10.1 for a description of the message register and tag contents upon error.

# 10.5.1.16 VCPU - Inject IRQ

static inline int seL4\_ARM\_VCPU\_InjectIRQ

Inject an IRQ to a virtual CPU

| Type                   | Name     | Description                        |
|------------------------|----------|------------------------------------|
| seL4_ARM_VCPU          | _service | TODO                               |
| $seL4\_Uint16$         | virq     | Virtual IRQ ID                     |
| $seL4\_Uint8$          | priority | Priority of the IRQ to be injected |
| $seL4\_Uint8$          | group    | IRQ group                          |
| $\mathtt{seL4\_Uint8}$ | index    | IRQ index                          |

Return value: A return value of 0 indicates success. A non-zero value indicates that an error occurred. See Section 10.1 for a description of the message register and tag contents upon error.

Description: TODO

# 10.5.1.17 VCPU - Read Registers

 $\verb|static| in line seL4\_ARM\_VCPU\_ReadRegs\_t seL4\_ARM\_VCPU\_ReadRegs| \\$ 

Read a virtual CPU register

| Type          | Name     | Description                  |
|---------------|----------|------------------------------|
| seL4_ARM_VCPU | _service | TODO                         |
| seL4_Word     | field    | Register to read from a VCPU |

Return value: TODO

Description: TODO

# 10.5.1.18 VCPU - Set TCB

static inline int seL4\_ARM\_VCPU\_SetTCB

Bind a TCB to a virtual CPU

| Type          | Name     | Description                                |
|---------------|----------|--|
| seL4_ARM_VCPU | _service | TODO                                       |
| $seL4\_TCB$   | tcb      | Capability to TCB to bind to a virtual CPU |

Return value: A return value of 0 indicates success. A non-zero value indicates that an error occurred. See Section 10.1 for a description of the message register and tag contents upon error.

Description: There is a 1:1 relationship between a virtual CPU and a TCB. If either (or both) of them is associated with another one, they will be dissociated, and then associated to the ones called in this system calls.

# 10.5.1.19 VCPU - Write Registers

static inline int seL4\_ARM\_VCPU\_WriteRegs

Write a virtual CPU register

| Type                           | Name     | Description                              |
|--------------------------------|----------|--|
| seL4_ARM_VCPU                  | _service | TODO                                     |
| $\mathtt{seL4}\_\mathtt{Word}$ | field    | Register ID to write to a VCPU           |
| $\mathtt{seL4}\_\mathtt{Word}$ | value    | Value to be written to the VCPU register |

Return value: A return value of 0 indicates success. A non-zero value indicates that an error occurred. See Section 10.1 for a description of the message register and tag contents upon error.

Description: TODO

# 10.5.2 Aarch32-Specific Object Methods

# 10.5.2.1 Page Directory - Clean Data

static inline int seL4\_ARM\_PageDirectory\_Clean\_Data

Clean cached pages within a page directory

| Type                   | Name     | Description   |
|------------------------|----------|---------------|
| seL4_ARM_PageDirectory | _service | TODO          |
| seL4_Word              | start    | Start address |
| seL4_Word              | end      | End address   |

Return value: A return value of 0 indicates success. A non-zero value indicates that an error occurred. See Section 10.1 for a description of the message register and tag contents upon error.

Description: See Chapter 7.

# 10.5.2.2 Page Directory - Clean and Invalidate Data

static inline int seL4\_ARM\_PageDirectory\_CleanInvalidate\_Data

Clean and invalidate cached pages within a page directory

| Type                   | Name     | Description   |
|------------------------|----------|---------------|
| seL4_ARM_PageDirectory | _service | TODO          |
| seL4_Word              | start    | Start address |
| seL4_Word              | end      | End address   |

Return value: A return value of 0 indicates success. A non-zero value indicates that an error occurred. See Section 10.1 for a description of the message register and tag contents upon error.

# 10.5.2.3 Page Directory - Invalidate Data

static inline int seL4\_ARM\_PageDirectory\_Invalidate\_Data

Invalidate cached pages within a page directory

| Type                   | Name     | Description   |
|------------------------|----------|---------------|
| seL4_ARM_PageDirectory | _service | TODO          |
| seL4_Word              | start    | Start address |
| seL4_Word              | end      | End address   |

Return value: A return value of 0 indicates success. A non-zero value indicates that an error occurred. See Section 10.1 for a description of the message register and tag contents upon error.

Description: See Chapter 7.

# 10.5.2.4 Page Directory - Unify Instruction

static inline int seL4\_ARM\_PageDirectory\_Unify\_Instruction

Clean and invalidate cached instruction pages to point of unification

| Type                                | Name     | Description           |
|-------------------------------------|----------|-----------------------|
| seL4_ARM_PageDirectory<br>seL4 Word | _service | TODO<br>Start address |
| seL4_Word                           | end      | End address           |

Return value: A return value of 0 indicates success. A non-zero value indicates that an error occurred. See Section 10.1 for a description of the message register and tag contents upon error.

# 10.5.3 Aarch64-Specific Object Methods

#### 10.5.3.1 Page Directory - Map

static inline int seL4\_ARM\_PageDirectory\_Map

Map a page directory

| Type                            | Name         | Description          |
|---------------------------------|--------------|----------------------|
| seL4_ARM_PageDirectory          | $\_$ service | TODO                 |
| $\mathtt{seL4}\_\mathtt{CPtr}$  | pud          | Upper page directory |
| $\mathtt{seL4}\_\mathtt{Word}$  | vaddr        | Virtual adress       |
| ${\tt seL4\_ARM\_VMAttributes}$ | attr         | Memory attributes    |

Return value: A return value of 0 indicates success. A non-zero value indicates that an error occurred. See Section 10.1 for a description of the message register and tag contents upon error.

Description: Map a page directory (level 2) to an upper page directory (level 1)

# 10.5.3.2 Page Directory - Unmap

static inline int seL4\_ARM\_PageDirectory\_Unmap

Unmap a page directory

| Type                             | Name     | Description |
|----------------------------------|----------|-------------|
| ${\tt seL4\_ARM\_PageDirectory}$ | _service | TODO        |

Return value: A return value of 0 indicates success. A non-zero value indicates that an error occurred. See Section 10.1 for a description of the message register and tag contents upon error.

Description: Unmap a page directory (level 2) from an upper page directory (level 1)

# 10.5.3.3 Page Global Directory - Clean Data

static inline int seL4\_ARM\_PageGlobalDirectory\_Clean\_Data

Clean cached pages within a global page directory

| Type                         | Name     | Description   |
|------------------------------|----------|---------------|
| seL4_ARM_PageGlobalDirectory | _service | TODO          |
| seL4_Word                    | start    | Start address |
| seL4_Word                    | end      | End address   |

Return value: A return value of 0 indicates success. A non-zero value indicates that an error occurred. See Section 10.1 for a description of the message register and tag contents upon error.

Description: See Chapter 7.

# 10.5.3.4 Page Global Directory - Clean and Invalidate Data

static inline int seL4\_ARM\_PageGlobalDirectory\_CleanInvalidate\_Data

Clean and invalidate cached pages within a global page directory

| Type                         | Name     | Description   |
|------------------------------|----------|---------------|
| seL4_ARM_PageGlobalDirectory | _service | TODO          |
| seL4_Word                    | start    | Start address |
| seL4_Word                    | end      | End address   |

Return value: A return value of 0 indicates success. A non-zero value indicates that an error occurred. See Section 10.1 for a description of the message register and tag contents upon error.

# 10.5.3.5 Page Global Directory - Invalidate Data

static inline int seL4\_ARM\_PageGlobalDirectory\_Invalidate\_Data

Invalidate cached pages within a global page directory

| Type                           | Name     | Description   |
|--------------------------------|----------|---------------|
| seL4_ARM_PageGlobalDirectory   | _service | TODO          |
| $\mathtt{seL4}\_\mathtt{Word}$ | start    | Start address |
| seL4_Word                      | end      | End address   |

Return value: A return value of 0 indicates success. A non-zero value indicates that an error occurred. See Section 10.1 for a description of the message register and tag contents upon error.

Description: See Chapter 7.

# 10.5.3.6 Page Global Directory - Unify Instruction

static inline int seL4\_ARM\_PageGlobalDirectory\_Unify\_Instruction

Clean and invalidate cached instruction pages to point of unification

| Type                           | Name     | Description |
|--------------------------------|----------|-------------|
| seL4_ARM_PageGlobalDirectory   | _service | TODO        |
| seL4_Word                      | start    | TODO        |
| $\mathtt{seL4}\_\mathtt{Word}$ | end      | TODO        |

Return value: A return value of 0 indicates success. A non-zero value indicates that an error occurred. See Section 10.1 for a description of the message register and tag contents upon error.

# 10.5.3.7 Page Upper Directory - Map

static inline int seL4\_ARM\_PageUpperDirectory\_Map

Map an upper page directory

| Type                                  | Name     | Description           |
|---------------------------------------|----------|-----------------------|
| ${\tt seL4\_ARM\_PageUpperDirectory}$ | _service | TODO                  |
| seL4_CPtr                             | pgd      | Global page directory |
| seL4_Word                             | vaddr    | Virtual address       |
| ${\tt seL4\_ARM\_VMAttributes}$       | attr     | Memory attributes     |

Return value: A return value of 0 indicates success. A non-zero value indicates that an error occurred. See Section 10.1 for a description of the message register and tag contents upon error.

Description: Map an upper page directory (level 1) to a global page directory (level 0)

# 10.5.3.8 Page Upper Directory - Unmap

static inline int seL4\_ARM\_PageUpperDirectory\_Unmap

TODO

| Type                        | Name     | Description |
|-----------------------------|----------|-------------|
| seL4_ARM_PageUpperDirectory | _service | TODO        |

Return value: A return value of 0 indicates success. A non-zero value indicates that an error occurred. See Section 10.1 for a description of the message register and tag contents upon error.

Description: TODO

# **Bibliography**

- [Boy09] Andrew Boyton. A verified shared capability model. In Gerwin Klein, Ralf Huuck, and Bastian Schlich, editors, *Proceedings of the 4th Workshop on Systems Software Verification*, volume 254 of *Electronic Notes in Computer Science*, pages 25–44, Aachen, Germany, October 2009. Elsevier.
- [BSC<sup>+</sup>11] Bernard Blackham, Yao Shi, Sudipta Chattopadhyay, Abhik Roychoudhury, and Gernot Heiser. Timing analysis of a protected operating system kernel. In *IEEE Real-Time Systems Symposium*, pages 339–348, Vienna, Austria, November 2011.
- [BSH12] Bernard Blackham, Yao Shi, and Gernot Heiser. Improving interrupt response time in a verifiable protected microkernel. In *EuroSys*, pages 323–336, Bern, Switzerland, April 2012.
- [CKS08] David Cock, Gerwin Klein, and Thomas Sewell. Secure microkernels, state monads and scalable refinement. In Otmane Ait Mohamed, César Muñoz, and Sofiène Tahar, editors, Proceedings of the 21st International Conference on Theorem Proving in Higher Order Logics, volume 5170 of Lecture Notes in Computer Science, pages 167–182, Montreal, Canada, August 2008. Springer-Verlag.
- [DEK+06] Philip Derrin, Kevin Elphinstone, Gerwin Klein, David Cock, and Manuel M. T. Chakravarty. Running the manual: An approach to high-assurance microkernel development. In *Proceedings of the ACM SIGPLAN Haskell Workshop*, Portland, OR, USA, September 2006.
- [EKE08] Dhammika Elkaduwe, Gerwin Klein, and Kevin Elphinstone. Verified protection model of the seL4 microkernel. In Jim Woodcock and Natarajan Shankar, editors, *Proceedings of Verified Software: Theories, Tools and Experiments 2008*, volume 5295 of *Lecture Notes in Computer Science*, pages 99–114, Toronto, Canada, October 2008. Springer-Verlag.
- [Int11] Intel Corporation. Intel Virtualization Technology for Directed I/O
   Architecture Specification, February 2011. http://download.intel.com/
  technology/computing/vptech/Intel(r)\_VT\_for\_Direct\_IO.pdf.
- [KEH<sup>+</sup>09] Gerwin Klein, Kevin Elphinstone, Gernot Heiser, June Andronick, David Cock, Philip Derrin, Dhammika Elkaduwe, Kai Engelhardt, Rafal Kolanski, Michael Norrish, Thomas Sewell, Harvey Tuch, and Simon Winwood. seL4: Formal verification of an OS kernel. In *Proceedings of the 22nd ACM*

122 BIBLIOGRAPHY

- Symposium on Operating Systems Principles, pages 207–220, Big Sky, MT, USA, October 2009. ACM.
- [MMB<sup>+</sup>13] Toby Murray, Daniel Matichuk, Matthew Brassil, Peter Gammie, Timothy Bourke, Sean Seefried, Corey Lewis, Xin Gao, and Gerwin Klein. seL4: from general purpose to a proof of information flow enforcement. In *IEEE Symposium on Security & Privacy*, pages 415–429, San Francisco, CA, May 2013.
- [Pal09] Ameya Palande. Capability-based secure DMA in seL4. Masters thesis, Vrije Universiteit, Amsterdam, January 2009.
- [SA99] Tom Shanley and Don Anderson. *PCI System Architecture*. Mindshare, Inc., 1999.
- [SWG<sup>+</sup>11] Thomas Sewell, Simon Winwood, Peter Gammie, Toby Murray, June Andronick, and Gerwin Klein. seL4 enforces integrity. In Marko van Eekelen, Herman Geuvers, Julien Schmaltz, and Freek Wiedijk, editor, *Interactive Theorem Proving (ITP)*, pages 325–340, Nijmegen, The Netherlands, August 2011.
- [TKN07] Harvey Tuch, Gerwin Klein, and Michael Norrish. Types, bytes, and separation logic. In Martin Hofmann and Matthias Felleisen, editors, *Proceedings of the 34th ACM SIGPLAN-SIGACT Symposium on Principles of Programming Languages*, pages 97–108, Nice, France, January 2007. ACM.
- [WKS+09] Simon Winwood, Gerwin Klein, Thomas Sewell, June Andronick, David Cock, and Michael Norrish. Mind the gap: A verification framework for low-level C. In Stefan Berghofer, Tobias Nipkow, Christian Urban, and Makarius Wenzel, editors, Proceedings of the 22nd International Conference on Theorem Proving in Higher Order Logics, volume 5674 of Lecture Notes in Computer Science, pages 500-515, Munich, Germany, August 2009. Springer-Verlag.